


DATASHEET

Silicon Planar PIN Photodiode EAPDSZ4439A3



Features

- High sensitivity
- Low capacitance
- Short switching time
- Wide temperature range
- Small package
- Pb free
- The product itself will remain within RoHS compliant version.

Descriptions

• EAPDSZ4439A3 is high sensitivity, fast switching times, low capacitance, compact size, and lack of measurable degradation make it suitable for diverse applications, such as TV and appliance remote control, IR sound transmission, video recorders, and measurement and control.

Applications

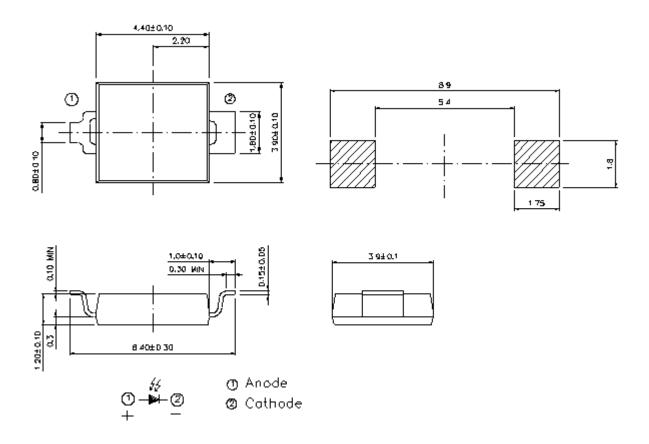
- High speed photo detector
- Copier
- Elevator

Device Selection Guide

Part Category	Chip Material	Lens Color	
EAPDSZ4439A3	Silicon	Water clear	



Package Dimensions



Notes: 1.All dimensions are in millimeters

2.Tolerances unless dimensions ±0.1mm



Absolute Maximum Ratings (Ta=25°C)

Parameter	Symbol Rating		Units	
Reverse Voltage	V_R	32	V	
Operating Temperature	Topr	-25 ~ +85	$^{\circ}\!\mathbb{C}$	
Storage Temperature	T_{stg}	-40 ~ +85	$^{\circ}\!\mathbb{C}$	
Soldering Temperature *1	T_{sol}	260	$^{\circ}\!\mathbb{C}$	
Power Dissipation at(or below)	D	150	mW	
25°C Free Air Temperature	P_d	150	mW	

Notes: *1:Soldering time \leq 5 seconds.

Electro-Optical Characteristics (Ta=25 $^{\circ}$ C)

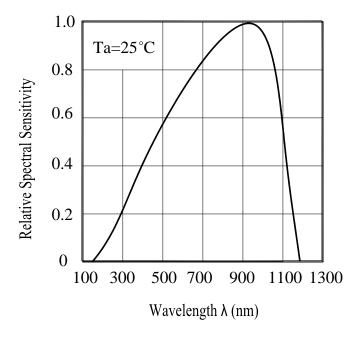
Parameter	Symbol	Condition	Min	Тур	Max	Unit
Rang Of Spectral Bandwidth	λ 0.5		400		1100	nm
Wavelength Of Peak Sensitivity	λР			940		nm
Short- Circuit Current	I_{SC}	$Ee=1 \text{mW/cm}^2$ $\lambda \text{ p}=875 \text{nm}$		35		μ A
Reverse Light Current	I_L	$Ee=1mW/cm^{2}$ $\lambda p=875nm$ $V_{R}=5V$	17	25		μ A
Reverse Dark Current	I_D	Ee=0mW/cm ² V _R =10V		5	30	nA
Reverse Breakdown Voltage	V_{BR}	Ee=0mW/cm ² I_R =100 μ A	32	170		V

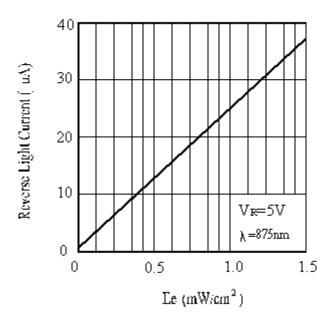


Typical Electro-Optical Characteristics Curves

Fig.1 Spectral Sensitivity

Fig. 2 Reverse Light Current vs. Ee







Precautions For Use

1. Over-current-proof

Customer must apply resistors for protection, otherwise slight voltage shift will cause big current change (Burn out will happen).

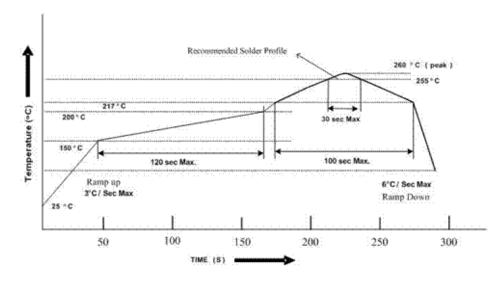
2. Storage

- 2.1 Do not open moisture proof bag before the products are ready to use.
- 2.2 Before opening the package: The LEDs should be kept at 30 ℃ or less and 90%RH or less.
- 2.3 The LEDs should be used within a year.
- 2.4 After opening the package, the LEDs should be kept at 30°C or less and 60%RH or less.
- 2.5 The LEDs should be used within 168 hours (7 days) after opening the package.
- 2.6 If the moisture absorbent material (silica gel) has faded away or the LEDs have exceeded the storage time, baking treatment should be performed using the following conditions.

 Baking treatment: 60±5°C for 48 hours.

3. Soldering Condition

3.1 Pb-free solder temperature profile



- 3.2 Reflow soldering should not be done more than two times.
- 3.3 When soldering, do not put stress on the LEDs during heating.
- 3.4 After soldering, do not warp the circuit board.

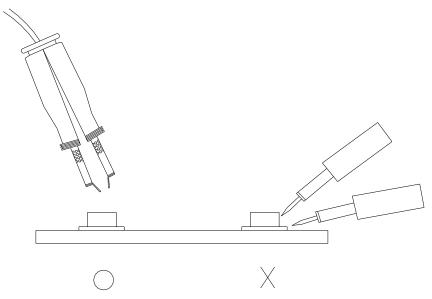


4. Soldering Iron

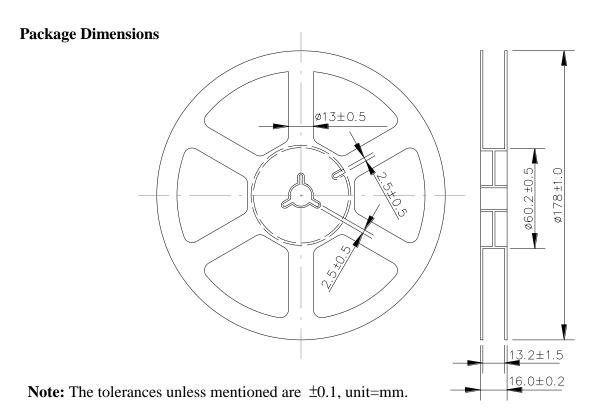
Each terminal is to go to the tip of soldering iron temperature less than 350° C for 3 seconds within once in less than the soldering iron capacity 25W. Leave two seconds and more intervals, and do soldering of each terminal. Be careful because the damage of the product is often started at the time of the hand solder.

5. Repairing

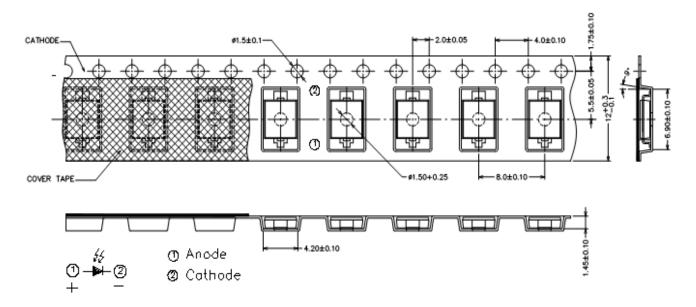
Repair should not be done after the LEDs have been soldered. When repairing is unavoidable, a double-head soldering iron should be used (as below figure). It should be confirmed beforehand whether the characteristics of the LEDs will or will not be damaged by repairing.







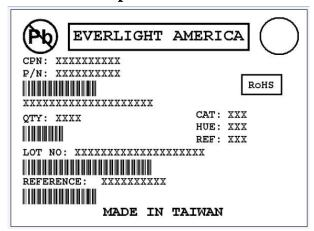
Carrier Tape Dimensions: (Quantity: 1000PCS/Reel)



Note: The tolerances unless mentioned are ± 0.1 , unit=mm.



Label Form Specification



CPN: Customer's Production Number

P/N : Production Number QTY: Packing Quantity

CAT: Ranks

HUE: Peak Wavelength

REF: Reference

LOT No: Lot Number

Notes

- 1. Above specification may be changed without notice. Everlight Americas will reserve authority on material change for above specification.
- 2. When using this product, please observe the absolute maximum ratings and the instructions for using outlined in these specification sheets. Everlight Americas assumes no responsibility for any damage resulting from use of the product which does not comply with the absolute maximum ratings and the instructions included in these specification sheets.
- These specification sheets include materials protected under copyright of Everlight Americas
 corporation. Please don't reproduce or cause anyone to reproduce them without Everlight
 Americas's consent.