

DATASHEET

Silicon Planar PIN Photodiode EAPDSZ4439A2



Features

- Daylight filter
- High sensitivity
- Low capacitance
- Short switching time
- Wide temperature range
- Small package
- Pb free
- The product itself will remain within RoHS compliant version.
- Compliance with EU REACH.
- Compliance Halogen Free .(Br <900 ppm ,Cl <900 ppm , Br+Cl < 1500 ppm).

Descriptions

• EAPDSZ4439A2 is high sensitivity, fast switching times, low capacitance, compact size, and lack of measurable degradation make it suitable for diverse applications, such as TV and appliance remote control, IR sound transmission, video recorders, anmeasurement and control.

Applications

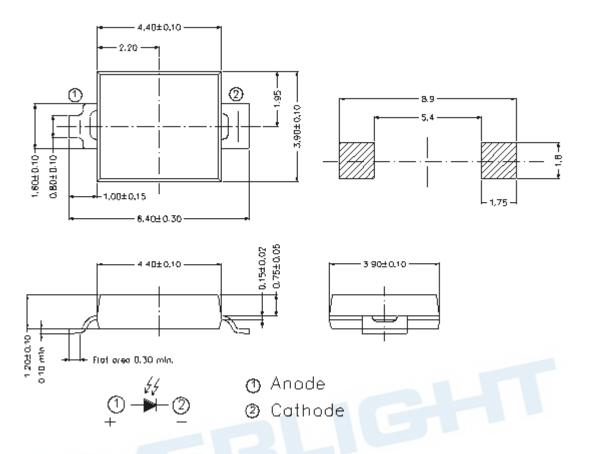
- High speed photo detector
- Copier
- Elevator

Device Selection Guide

Part Category	Chip Material	Lens Color	
EAPDSZ4439A2	Silicon	Black	



Package Dimensions



Notes: 1.All dimensions are in millimeters

- 2. Tolerances unless dimensions ±0.1mm
- 3. Suggested pad dimension is just for reference only. Please modify the pad dimension based on individual need.



Absolute Maximum Ratings (Ta=25°C)

Parameter	Symbol	Rating	Units	
Reverse Voltage	V_R	32	V	
Operating Temperature	T _{opr}	-25 ~ +85	$^{\circ}\!\mathbb{C}$	
Storage Temperature	T _{stg}	-40 ~ +85	$^{\circ}\mathbb{C}$	
Soldering Temperature*1	T _{sol}	260	$^{\circ}\mathbb{C}$	
Power Dissipation at(or below)	Pd	150	mW	
25°C Free Air Temperature	Γd	150		

Notes: *1:Soldering time ≤ 5 seconds.

Flectro-Ontical Characteristics (Ta=25°C)

Parameter	Symbol	Condition	Min	Тур	Max	Unit
Rang Of Spectral Bandwidth	λ _{0.5}		730		1100	nm
Wavelength Of Peak Sensitivity	λ_{P}			940		nm
Short- Circuit Current	I _{SC}	Ee=1mW/cm ² λp=875nm		35		μA
Reverse Light Current	54	Ee=1mW/cm ² λ p=875nm V_R =5V	17	25		μA
Reverse Dark Current	I _D	Ee=0mW/cm ² V _R =10V		5	30	nA
Reverse Breakdown Voltage	V_{BR}	Ee=0mW/cm ² I _R =100μA	32	170		V



Typical Electro-Optical Characteristics Curves

Fig.1 Spectral Sensitivity

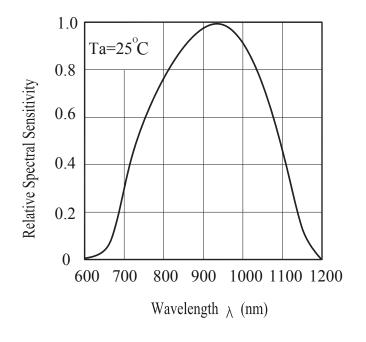
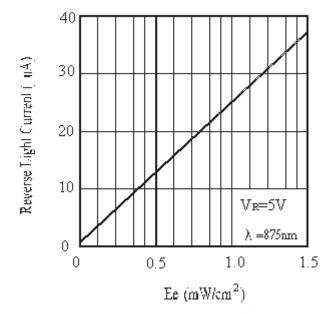


Fig.2 Reverse Light Current vs. Ee





Precautions For Use

1. Over-current-proof

Customer must apply resistors for protection, otherwise slight voltage shift will cause big current change (Burn out will happen).

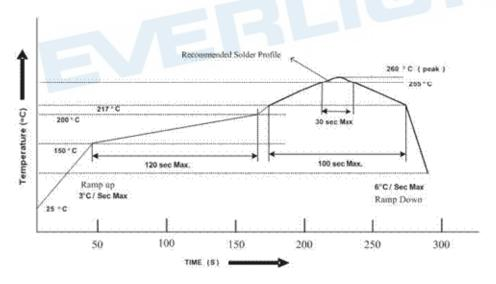
2. Storage

- 2.1 Do not open moisture proof bag before the products are ready to use.
- 2.2 Before opening the package: The LEDs should be kept at 30° C or less and 90° RH or less.
- 2.3 The LEDs should be used within a year.
- 2.4 After opening the package, the LEDs should be kept at 30°C or less and 60%RH or less.
- 2.5 The LEDs should be used within 168 hours (7 days) after opening the package.
- 2.6 If the moisture absorbent material (silica gel) has faded away or the LEDs have exceeded the storage time, baking treatment should be performed using the following conditions.

Baking treatment : 60±5°C for 48 hours.

3. Soldering Condition

3.1 Pb-free solder temperature profile



- 3.2 Reflow soldering should not be done more than two times.
- 3.3 When soldering, do not put stress on the LEDs during heating.
- 3.4 After soldering, do not warp the circuit board.

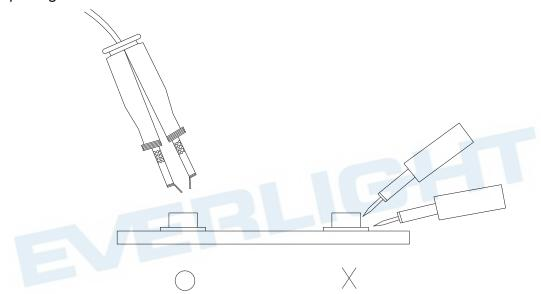


4. Soldering Iron

Each terminal is to go to the tip of soldering iron temperature less than 350° C for 3 seconds within once in less than the soldering iron capacity 25W. Leave two seconds and more intervals, and do soldering of each terminal. Be careful because the damage of the product is often started at the time of the hand solder.

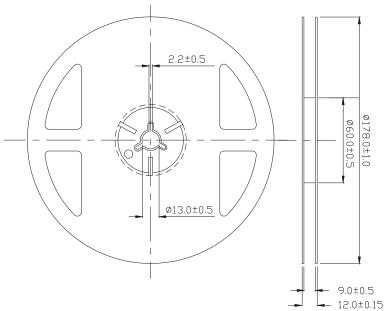
5. Repairing

Repair should not be done after the LEDs have been soldered. When repairing is unavoidable, a double-head soldering iron should be used (as below figure). It should be confirmed beforehand whether the characteristics of the LEDs will or will not be damaged by repairing.



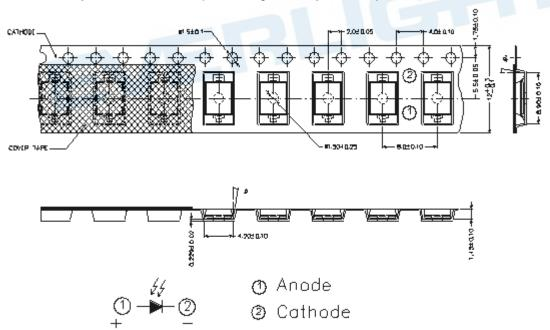


Package Dimensions



Note: The tolerances unless mentioned is ± 0.1 mm ,Unit = mm


Carrier Tape Dimensions:(Quantity: 1000pcs/reel)



Note: The tolerances unless mentioned is ± 0.1 mm, Unit = mm



Label Form Specification



CPN: Customer's Production Number

P/N: Production Number QTY: Packing Quantity

CAT: Ranks

HUE: Peak Wavelength

REF: Reference

LOT No: Lot Number

DISCLAIMER

- EVERLIGHT reserves the right(s) on the adjustment of product material mix for the specification.
- The product meets EVERLIGHT published specification for a period of twelve (12) 2. months from date of shipment.
- 3. The graphs shown in this datasheet are representing typical data only and do not show quaranteed values.
- When using this product, please observe the absolute maximum ratings and the instructions for using outlined in these specification sheets. EVERLIGHT assumes no responsibility for any damage resulting from the use of the product which does not comply with the absolute maximum ratings and the instructions included in these specification sheets.
- 5. These specification sheets include materials protected under copyright of EVERLIGHT. Reproduction in any form is prohibited without obtaining EVERLIGHT's prior consent.
- 6. This product is not intended to be used for military, aircraft, automotive, medical, life sustaining or life saving applications or any other application which can result in human injury or death. Please contact authorized Everlight sales agent for special application request.