


## DATASHEET

## EAPLA1515RGBA0



#### **Features**

- Unique packaging technology provides better moisture resistance for outdoor use.
- Various options for color mixture including white.
- Good color fidelity and brightness uniformity across the viewing angle.
- Black body provides better contrast for the display.
- The product itself will remain within RoHS compliant version.
- Compliance with EU REACH.
- Compliance Halogen Free .(Br <900 ppm ,Cl <900 ppm , Br+Cl < 1500 ppm).

## **Description**

The EAPLA1515RGBA0 SMD LED package provides a perfect solution when users need a clear view of signage display with any size board that is 3 in 1 full color. Smaller pixel pitch between two LEDs creates a high resolution and better contrast due to its black body design.

### **Applications**

- · Outdoor signage display.
- Outdoor decorating and entertainment design.
- · Gaming equipment.
- Indicator and backlighting for all consumer electronics.



## **Device Selection Guide**

Part No.	Chip Materials	Emitted Color
R	AlGaInP	Brilliant Red
G	InGaN	Brilliant Green
В	InGaN	Brilliant Blue

# Absolute Maximum Ratings (Ta=25℃)

Parameter	Symbol	Rating		Unit
Reverse Voltage	Vr	5		V
Forward Current	lF	R G B	20 20 20	mA
Peak Forward Current (Duty 1/10 @1KHz)	ÎFP	40		mA
D Division	Pd	R G	45 65	
Power Dissipation		В	65	mW
Operating Temperature	Topr	-40 ~ +85		$^{\circ}$ C
Storage Temperature	Tstg	-40 ~ +90		$^{\circ}$ C
Soldering Temperature	T <sub>sol</sub>	Reflow Soldering : 260		0 °C for 10 sec.



# Electro-Optical Characteristics (Ta=25°℃)

Parameter	Symbol		Min.	Тур.	Max.	Unit	Condition
		R	185	250	408		I <sub>F</sub> =15mA
Luminous Intensity	lv	G	196	350	562	mcd	I <sub>F</sub> =8mA
		В	35	50	99		I <sub>F</sub> =5mA
Viewing Angle	2θ <sub>1/2</sub>			110		deg	I <sub>F</sub> =20mA
	Λd	R	614		629	nm	I <sub>F</sub> =15mA
Dominant Wavelength		G	516		534		I <sub>F</sub> =8mA
		В	465		480		I <sub>F</sub> =5mA
		R		20			I <sub>F</sub> =15mA
Spectrum Radiation Bandwidth	Δλ	G		35		nm	I <sub>F</sub> =8mA
		В		25			I <sub>F</sub> =5mA
		R	1.8		2.4		I <sub>F</sub> =15mA
Forward Voltage	VF	G	2.4		3.4	V	I <sub>F</sub> =8mA
,		В	2.4		3.4		I <sub>F</sub> =5mA
Reverse Current	I <sub>R</sub>				10	μΑ	V <sub>R</sub> =5V

### Note:

- 1. Tolerance of Luminous Intensity: ±10%
  2. Tolerance of Dominant Wavelength: ±1nm
  3. Tolerance of Forward Voltage: ±0.1V



# **Bin Range of Luminous Intensity**

Color	Bin Code	Min.	Max.	Unit	Condition
	RA	185	241		I <sub>F</sub> =15mA
Red	RB	241	314	mcd	
	RC	314	408		
	GA	196	255	mcd	I <sub>F</sub> =8mA
Green	GB	255	332		
	GC	332	432		
	GD	432	562		
Blue	BA	35	45		I <sub>F</sub> =5mA
	BB	45	58		
	BC	58	76	mcd	
	BD	76	99		

# **Bin Range of Dominant Wavelength**

Color	Bin Code	Min.	Max.	Unit	Condition
Red _	R1	614	619		I <sub>F</sub> =15mA
	R2	619	624	nm	
	R3	624	629		
	G1	516	519		I <sub>F</sub> =8mA
Green	G2	519	522	nm	
	G3	522	525		
	G4	525	528		
	G5	528	531		
	G6	531	534		
Blue	B1	465	468		I <sub>F</sub> =5mA
	B2	468	471	nm	
	В3	471	474		
	B4	474	477		
	B5	477	480		

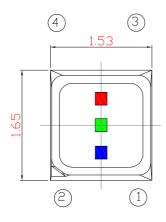
#### Note:

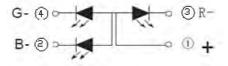
1. Tolerance of Luminous Intensity: ±10%

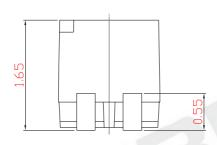
2. Tolerance of Dominant Wavelength: ±1nm



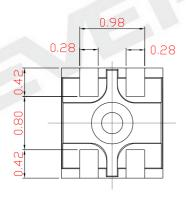
# **Package Dimension**

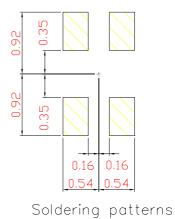












Bot. view

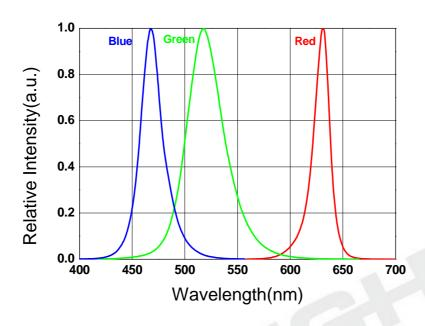
#### Notes:

- 1. Dimensions are in millimeters.
- 2. Tolerances for fixed dimensions are ±0.1mm.

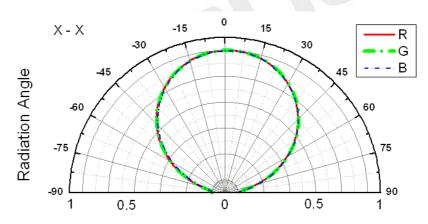


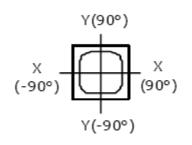
# **Typical Electro-Optical Characteristics Curves**

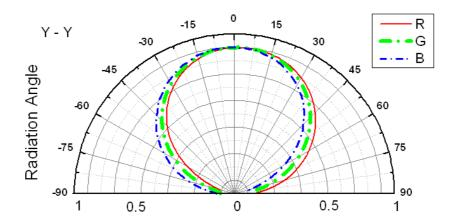
### Relative Intensity vs. Wavelength (Ta=25℃)



## Directivity (Ta=25°℃)



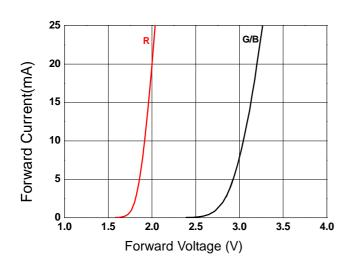


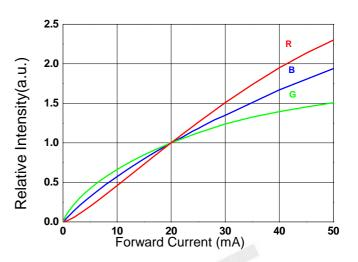




### Forward Current vs. Forward Voltage (Ta=25°C)

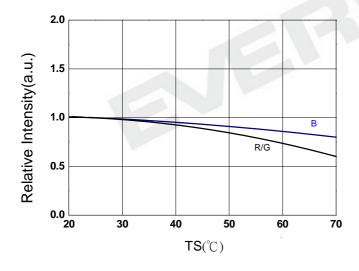
# Relative Intensity vs. Forward Current (Ta=25 $^{\circ}$ C)

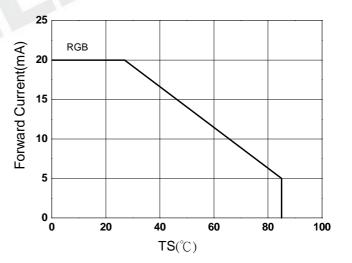




### Relative Intensity vs. Ambient Temp.

## Forward Current vs. Ambient Temp.








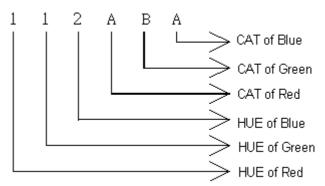
# **Moisture Resistant Packing Materials**

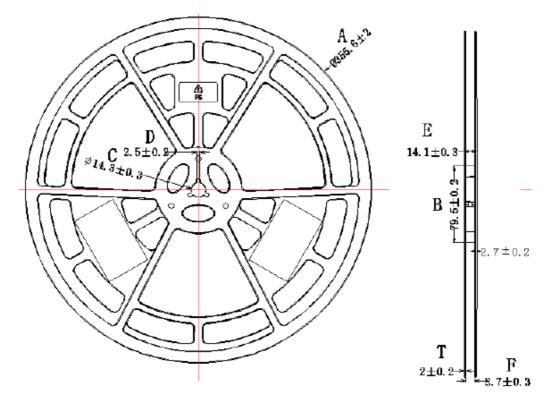
## **Label Explanation**



Reel Dimensions

- · CPN: Customer's Product Number
- P/N: Product Number
- QTY: Packing Quantity
- · CAT: Luminous Intensity Rank
- · HUE: Dom. Wavelength Rank
- · REF: Forward Voltage Rank
- · LOT No: Lot Number
- 1111: The date of Lot(MMDD)
- 112ABA: The second value of CAT and HUE





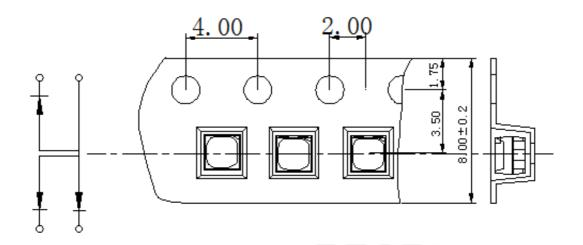
### Notes:

- 1. Dimensions are in millimeters.
- 2. Tolerances for fixed dimensions are ±0.1mm.



# **Carrier Tape Dimensions:**

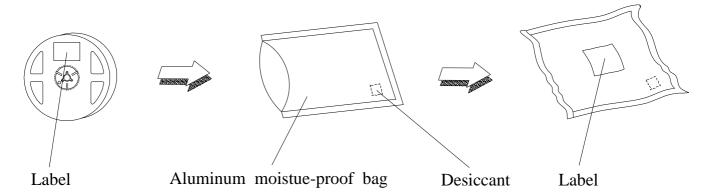
The minimum quantity of packing is 12000 pcs per reel. The rest quantity which could not reach 12000 pcs per reel will goes to 500 pcs per reel.



### Notes:

- 1. Dimensions are in millimeters.
- 2. Tolerances for fixed dimensions are ±0.1mm.

# **Moisture Resistant Packing Process**



### Notes:

- 1. Dimensions are in millimeters.
- 2. Tolerances for fixed dimensions are ±0.1mm.



### **Precautions for Use**

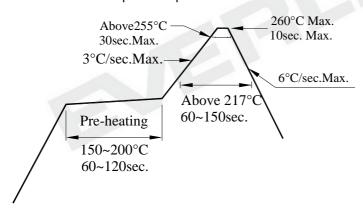
- 1. Over-current-proof
  - Customer must apply resistors for protection, otherwise slight voltage shift will cause big current change (Burn out will happen).

#### 2. Storage

- Moisture proof and anti-electrostatic package with moisture absorbent material is used, to keep moisture to a minimum
- Before opening the package, the product should be kept at 30°C or less and humidity less than 60%RH, and be used within 2 months.
- Before opening the sealed bag, please check whether or not the bag leaked air.
- If the bag has leaked air, baking is required, baking condition:(80±5)°C for 12 hours.
- Before soldering the product must be stored under the condition <30°C and <60%RH. Under these conditions the SMD LEDs must be used (subject to reflow) in 12 hours. If the product is under the condition <30°C and <10%RH, the storage time can be extended to 48hours
- Re-baking is required when exceeding the specified time. Baking condition is as above.

### 3. Soldering Condition

Pb -free solder temperature profile



- Reflow soldering should not be done more than two times.
- When soldering, do not put stress on the LEDs during heating.
- After soldering, do not warp the circuit board.

### ESD (Electrostatic Discharge)

■ The products are sensitive to static electricity or surge voltage. ESD can damage a die and its reliability. When handling the products, the following measures against electrostatic discharge are strongly recommended:

Eliminating the charge

Grounded wrist strap, ESD footwear, clothes, and floors

Grounded workstation equipment and tools



ESD table/shelf mat made of conductive materials

- Proper grounding is required for all devices, equipment, and machinery used in product assembly.
   Surge protection should be considered when designing of commercial products.
- If tools or equipment contain insulating materials such as glass or plastic, the following measures against electrostatic discharge are strongly recommended:

Dissipating static charge with conductive materials

Preventing charge generation with moisture

Neutralizing the charge with ionizers.

#### 5. Directions for use

The LEDs should be operated with forward bias. The driving circuit must be designed so that the LEDs are not subjected to forward or reverse voltage while it is off. If reverse voltage is continuously applied to the LEDs, it may cause migration resulting in LED damage.

#### **DISCLAIMER**

- 1. EVERLIGHT reserves the right(s) on the adjustment of product material mix for the specification.
- 2. The product meets EVERLIGHT published specification for a period of twelve (12) months from date of shipment.
- 3. The graphs shown in this datasheet are representing typical data only and do not show guaranteed values.
- 4. When using this product, please observe the absolute maximum ratings and the instructions for using outlined in these specification sheets. EVERLIGHT assumes no responsibility for any damage resulting from the use of the product which does not comply with the absolute maximum ratings and the instructions included in these specification sheets.
- 5. These specification sheets include materials protected under copyright of EVERLIGHT. Reproduction in any form is prohibited without obtaining EVERLIGHT's prior consent.
- 6. This product is not intended to be used for military, aircraft, automotive, medical, life sustaining or life saving applications or any other application which can result in human injury or death. Please contact authorized Everlight sales agent for special application request.