

DATASHEET

Technical Data Sheet Top Infrared LED EAIPL3528A1

Features

- Peak wavelength λ p=875nm.
- Low forward voltage.
- Compatible with infrared and vapor phase reflow solder process.
- Package in 8mm tape on 7" diameter reels.
- Pb free
- The product itself will remain within RoHS compliant version.

Description

• EAIPL3528A1 is an infrared emitting diode in miniature SMD package which is molded in a water clear plastic with flat top view lens. The device is spectrally matched with silicon photodiode and phototransistor.

Applications

- Floppy disk drive
- Optoelectronic switch
- Camera
- VCR
- Video
- Smoke detector

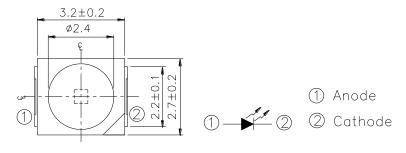
Device Selection Guide

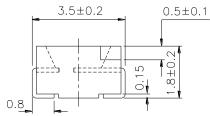
Device No.	Chip Material	Lens Color	
EAIPL3528A1	GaAlAs	Water clear	



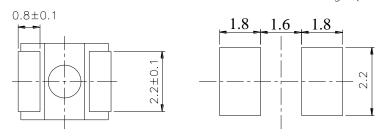


Package Dimensions





For reflow soldering (Proposal)



Notes: 1.All dimensions are in millimeters

2.Tolerances unless dimensions ±0.1mm

Absolute Maximum Ratings (Ta=25°C)

Parameter	Symbol	Rating	Unit
Continuous Forward Current	I_{F}	65	mA
Peak Forward Current *1	I_{FP}	1.0	A
Reverse Voltage	V_R	5	V
Operating Temperature	T_{opr}	-25 ~ +85	$^{\circ}\!\mathbb{C}$
Storage Temperature	T_{stg}	-40 ~ +100	$^{\circ}\!\mathbb{C}$
Soldering Temperature *2	T_{sol}	260	$^{\circ}\!\mathbb{C}$
Power Dissipation at(or below) 25°C Free Air Temperature	P _d	130	mW

Notes: *1: I_{FP} Conditions--Pulse Width $\leq 100 \mu$ s and Duty $\leq 1\%$.

*2:Soldering time ≤ 5 seconds.

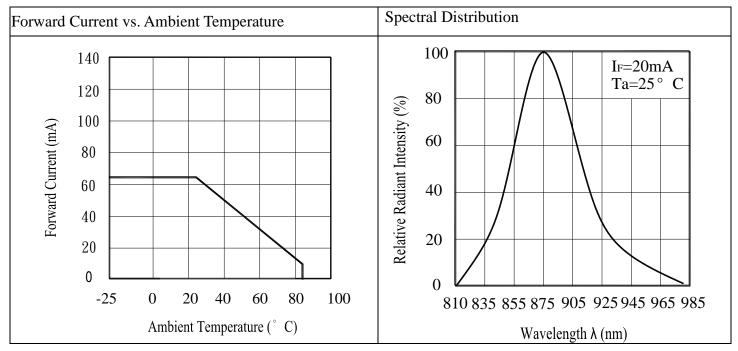


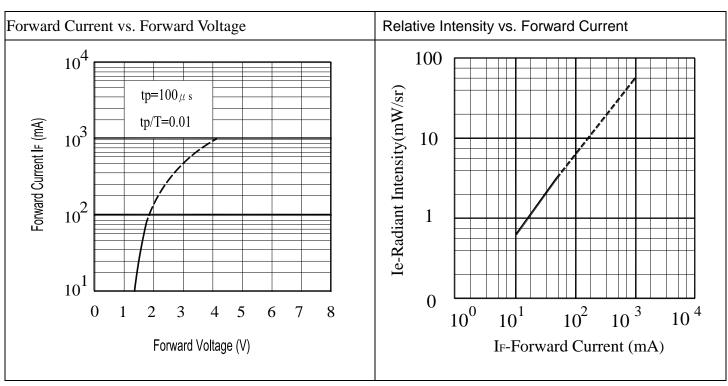
Electro-Optical Characteristics (Ta=25°C)

Parameter	Symbol	Min.	Тур.	Max.	Unit	Condition
		0.5	1.1		mW/sr	I _F =20mA
Radiant Intensity	Ie		4.5			$I_F \!\!=\!\! 100mA$ Pulse Width $\leq 100\mu$ s ,Duty $\leq 1\%$
Peak Wavelength	λр		875		nm	$I_F=100mA$
Spectral Bandwidth	Δλ		80		nm	I _F =100mA
Forward Voltage V	***		1.3	1.6	V	I _F =20mA
	V_{F}		1.4	1.8		$I_F \!\!=\!\! 100mA$ Pulse Width $\!\! \leq \! 100\mu$ s ,Duty $\!\! \leq \! 1\%$
Reverse Current	I_R			10	μА	$V_R=5V$
View Angle	$2\theta_{1/2}$		120		deg	I _F =20mA

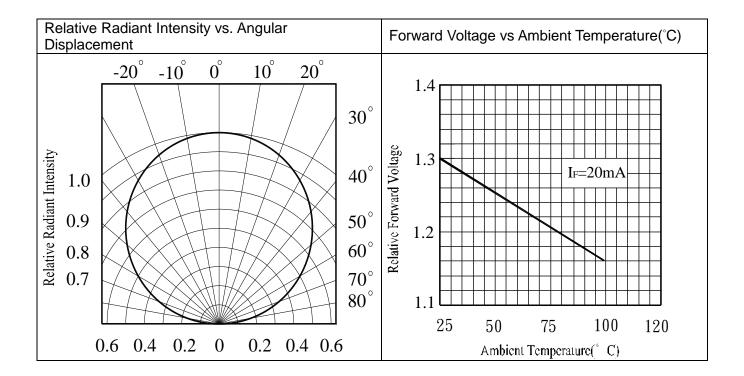


Typical Electrical/Optical/Characteristics Curves for IR











Precautions For Use

1. Over-current-proof

Customer must apply resistors for protection, otherwise slight voltage shift will cause big current change (Burn out will happen).

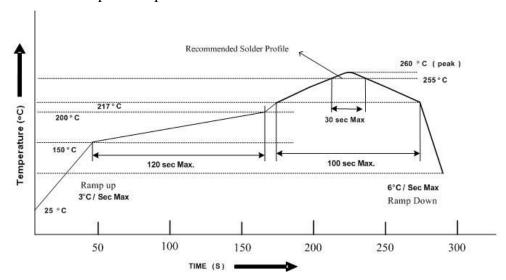
2. Storage

- 2.1 Do not open moisture proof bag before the products are ready to use.
- 2.2 Before opening the package, the LEDs should be kept at 30°C or less and 90%RH or less.
- 2.3 The LEDs should be used within a year.
- 2.4 After opening the package, the LEDs should be kept at 30°C or less and 60%RH or less.
- 2.5 The LEDs should be used within 168 hours (7 days) after opening the package
- 2.6 If the moisture absorbent material (silica gel) has faded away or the LEDs have exceeded the storage time, baking treatment should be performed using the following conditions.

Baking treatment : $60\pm5^{\circ}$ C for Min. 24 hours.

3. Soldering Condition

3.1 Pb-free solder temperature profile



- 3.2 Reflow soldering should not be done more than two times.
- 3.3 When soldering, do not put stress on the LEDs during heating.
- 3.4 After soldering, do not warp the circuit board.

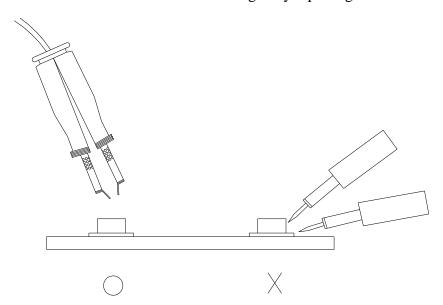


4. Soldering Iron

Each terminal is to go to the tip of soldering iron temperature less than 350°C for 3 seconds within once in less than the soldering iron capacity 25W. Leave two seconds and more intervals, and do soldering of each terminal. Be careful because the damage of the product is often started at the time of the hand solder.

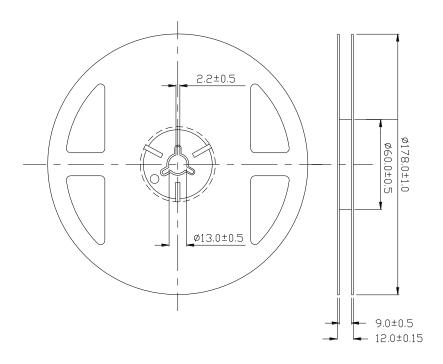
5. Repairing

Repair should not be done after the LEDs have been soldered. When repairing is unavoidable, a double-head soldering iron should be used (as below figure). It should be confirmed beforehand whether the characteristics of the LEDs will or will not be damaged by repairing.



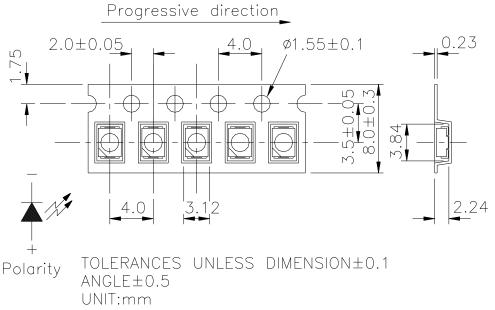


Package Dimensions



Note: The tolerances unless mentioned is ± 0.1 mm, Unit = mm

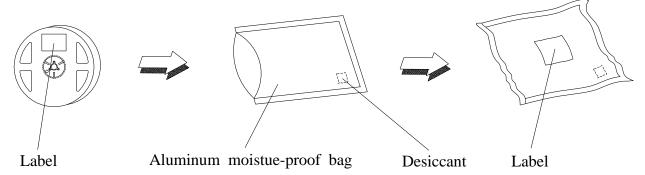
2. Carrier Tape Dimensions:(Quantity: 2000pcs/reel)




Note: The tolerances unless mentioned is ± 0.1 mm, Unit = mm



Packing Procedure



Label Form Specification



CPN: Customer's Production Number

P/N : Production Number QTY: Packing Quantity

CAT: Ranks

HUE: Peak Wavelength

REF: Reference

LOT No: Lot Number

MADE IN TAIWAN: Production Place

Notes

- 1. Above specification may be changed without notice. Everlight Americas will reserve authority on material change for above specification.
- 2. When using this product, please observe the absolute maximum ratings and the instructions for using outlined in these specification sheets. Everlight Americas assumes no responsibility for any damage resulting from use of the product which does not comply with the absolute maximum ratings and the instructions included in these specification sheets.
- 3. These specification sheets include materials protected under copyright of Everlight Americas corporation. Please don't reproduce or cause anyone to reproduce them without Everlight Americas's consent.