

## DATASHEET

# Top View LEDs EAPL3527GA1



#### Features

- P-LCC-2 package.
- White package.
- Optical indicator.
- Colorless clear window.
- Wide viewing angle.
- Suitable for vapor-phase reflow, Infrared reflow and wave solder processes.
- Computable with automatic placement equipment.
- Available on tape and reel (8mm Tape).
- Pb-free.
- Precondition: Bases on JEDEC J-STD 020D Level 3

#### **Descriptions**

EAPL3527GA1 is available in soft orange, green,blue and yellow. Due to the package design, the LED has wide viewing angle and optimized light coupling by inter reflector. This feature makes the SMT TOP LED ideal for light pipe application. The low current requirement makes this device ideal for portable equipment or any other application where power is at a premium.

#### **Applications**

- Telecommunication: indicator and backlighting in telephone and fax.
- Flat backlight for LCD, switch and symbol.
- Light pipe application.
- General use.

#### **Device Selection Guide**

Chip	Emitted Color	Resin Color	
Material	Emitted Color		
AlGaInP	Brilliant Yellow Green	Water Clear	

## Absolute Maximum Ratings (Ta=25°C)

Parameter	Symbol	Rating	Unit
Reverse Voltage	V <sub>R</sub>	5	V
Forward Current		25	mA
Peak Forward Current (Duty 1/10 @1KHz)	$I_{FP}$	60	mA
Power Dissipation	Pd	60	mW
Electrostatic Discharge(HBM)	ESD	2000	V
Operating Temperature	Topr	-40 ~ +85	°C
Storage Temperature	Tstg	-40 ~ +90	°C
Soldering Temperature	Tsol	Reflow Soldering : 260 °C Hand Soldering : 350 °C	

# Electro-Optical Characteristics (Ta=25°C)

Parameter	Symbol	Min.	Тур.	Max.	Unit	Condition	
Luminous Intensity	Iv	36		72	mcd	cd	
Viewing Angle	2 <del>0</del> 1/2		120		deg		
Peak Wavelength	λp		575		nm	I 20m A	
Dominant Wavelength	λd	570		574.5	nm	I <sub>F</sub> =20mA	
Spectrum Radiation Bandwidth	Δλ		20		nm		
Forward Voltage	$V_{\rm F}$	1.75		2.35	V		

#### Notes:

- 1.Tolerance of Luminous Intensity: ±11%
- 2.Tolerance of Dominant Wavelength: ±1nm
- 3. Tolerance of Forward Voltage:  $\pm 0.1 V$

## **Bin Range of Luminous Intensity**

Bin	Min.	Max.	Unit	Condition
N2	36	45		
P1	45	57	mcd	I <sub>F</sub> =20mA
P2	57	72		

## **Bin Range of Dominant Wavelength**

Group	Bin Code	Min.	Max.	Unit	Condition
	CC2	570.0	571.5		
F	CC3	571.5	573.0	nm	I <sub>F</sub> =20mA
	CC4	573.0	574.5		

## **Bin Range of Forward Voltage**

Group	Bin	Min.	Max.	Unit	Condition
	0	1.75	1.95		
В	1	1.95	2.15	V	I <sub>F</sub> =20mA
	2	2.15	2.35	-	

#### Notes:

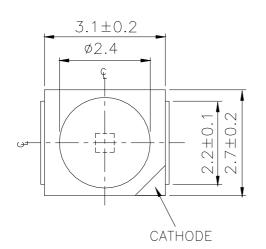
1.Tolerance of Luminous Intensity: ±11%

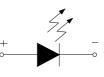
2.Tolerance of Dominant Wavelength: ±1nm

3.Tolerance of Forward Voltage: ±0.1V

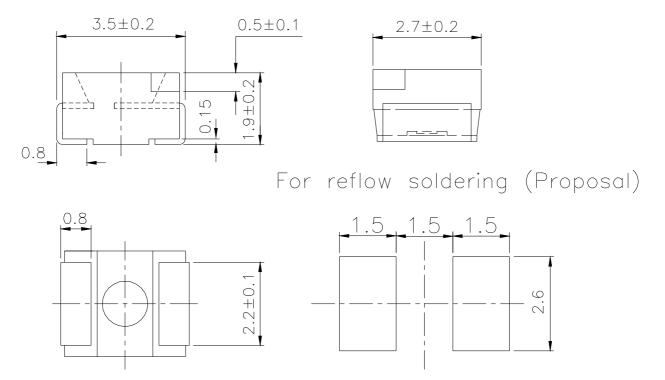


## **Package Dimensions**



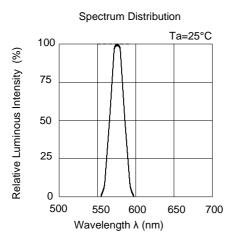


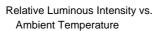
Polarity

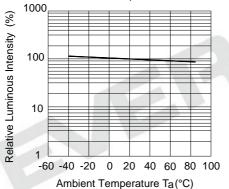


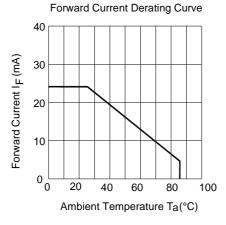
**Note:** The tolerances unless mentioned is  $\pm 0.1$  mm; Unit = mm

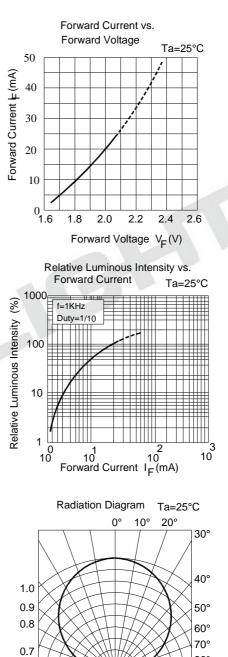
## **Typical Electro-Optical Characteristics Curves**











80° 90°

0.4 0.6

0.5 0.3

0.1 0.2

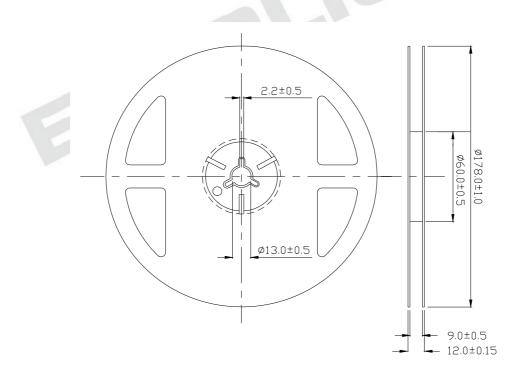


## Label Explanation

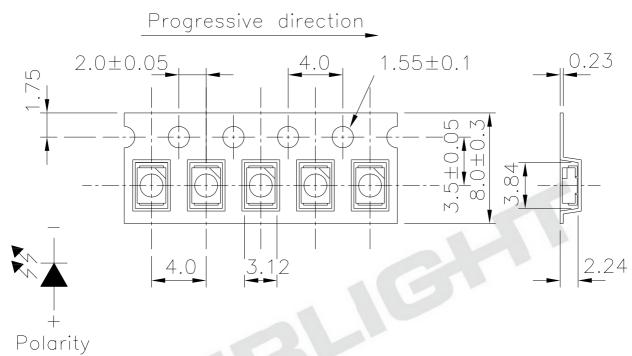
CAT: Luminous Intensity Rank HUE: Dom. Wavelength Rank REF: Forward Voltage Rank



## **Reel Dimensions**



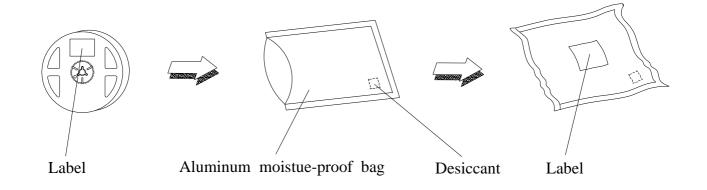
**Note:** The tolerances unless mentioned is  $\pm 0.1$  mm; Unit = mm



## **Carrier Tape Dimensions: Loaded Quantity 2000 pcs Per Reel.**

**Note:** The tolerances unless mentioned is  $\pm 0.1$ mm; Unit = mm

## **Moisture Resistant Packaging**





#### **Precautions for Use**

#### 1. Over-current-proof

Customer must apply resistors for protection, otherwise slight voltage shift will cause big current change ( Burn out will happen ).

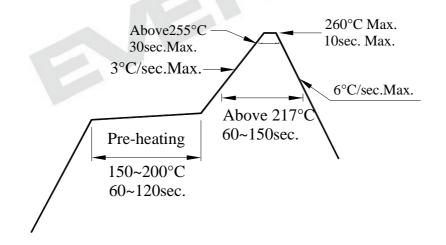
#### 2. Storage

2.1 Do not open moisture proof bag before the products are ready to use.

2.2 Before opening the package: The LEDs should be kept at 30°C or less and 90% RH or less. 2.3 After opening the package: The LED's floor life are 168 hours under 30°C or less and 60% RH or less. If unused LEDs remain, it should be stored in moisture proof packages. 2.4 If the moisture absorbent material has faded away or the LEDs have exceeded the storage time, baking treatment should be performed using the following conditions.Baking treatment :  $60\pm5^{\circ}$ C for 24 hours.

#### 3. Soldering Condition

3.1 Pb-free solder temperature profile



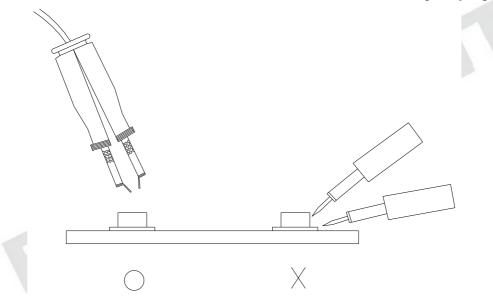
- 3.2 Reflow soldering should not be done more than two times.
- 3.3 When soldering, do not put stress on the LEDs during heating.
- 3.4 After soldering, do not warp the circuit board.

#### 4. Soldering Iron

Each terminal is to go to the tip of soldering iron temperature less than  $350^{\circ}$ C for 3 seconds within once in less than the soldering iron capacity 25W. Leave two seconds and more intervals, and do soldering of each terminal. Be careful because the damage of the product is often started at the time of the hand solder.

#### 5. Repairing

Repair should not be done after the LEDs have been soldered. When repairing is unavoidable, a double-head soldering iron should be used (as below figure). It should be confirmed beforehand whether the characteristics of the LEDs will or will not be damaged by repairing.



## DISCLAIMER

- 1. EVERLIGHT reserves the right(s) on the adjustment of product material mix for the specification.
- 2. The product meets EVERLIGHT published specification for a period of twelve (12) months from date of shipment.
- 3. The graphs shown in this datasheet are representing typical data only and do not show guaranteed values.
- 4. When using this product, please observe the absolute maximum ratings and the instructions for using outlined in these specification sheets. EVERLIGHT assumes no responsibility for any damage resulting from the use of the product which does not comply with the absolute maximum ratings and the instructions included in these specification sheets.
- 5. These specification sheets include materials protected under copyright of EVERLIGHT. Reproduction in any form is prohibited without obtaining EVERLIGHT's prior consent.
- 6. This product is not intended to be used for military, aircraft, automotive, medical, life sustaining or life saving applications or any other application which can result in human injury or death. Please contact authorized Everlight sales agent for special application request.