

Technical Data Sheet Top View LEDs

62-217D/Y7TC-AX2Z11Z150/2T

Features

- Top view white LED
- High luminous flux output
- High current capability
- White package
- Wide viewing angle
- Pb-free
- The product itself will remain within RoHS compliant version.



Descriptions

• Due to the package design, 62-217D has wide viewing angle, and white LEDs are devices which are materialized by combing blue chip and special phosphor. This feature makes the LED ideal for light guide application. GHT

Applications

- Backlight for LCD Monitor/TV
- Light pipe application
- Indicator and backlight in office and family equipment
- General use

Device Selection Guide

Chip Material	Emitted Color	Resin Color	
AlGaInP	Brilliant Yellow	Water Clear	

Everlight Electronics Co., Ltd. http://www.everlight.com Rev. 3 Page: 1 of 12 Device No.:DSE-0008285 Prepared date: 27-May-2015 Prepared by: Tini Lin

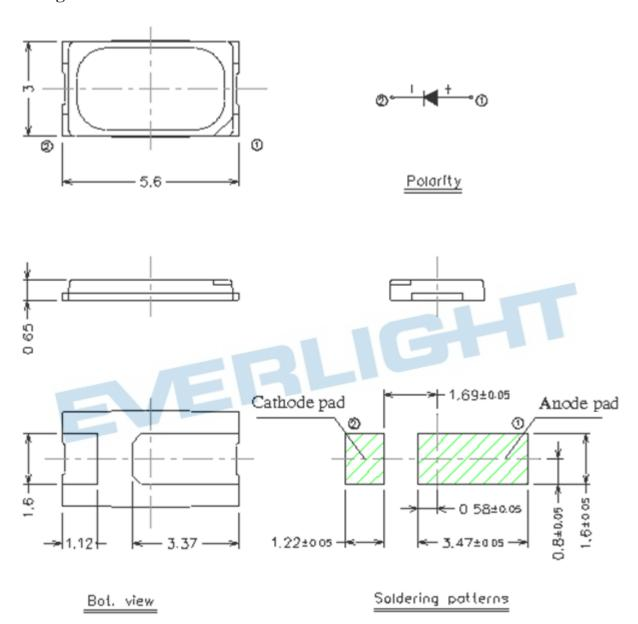
> Ver.:3 Release Date: 05/28/2015 狀態:Approved(正式發行)



Technical Data Sheet Top View LEDs

62-217D/Y7TC-AX2Z11Z150/2T

Package Outline Dimensions



Note: The tolerance unless mentioned is ± 0.1 , unit = mm.

Rev. 3 Everlight Electronics Co., Ltd. http://www.everlight.com Page: 2 of 12



Technical Data Sheet Top View LEDs

62-217D/Y7TC-AX2Z11Z150/2T

Absolute Maximum Ratings (Ta=25°C)

Parameter Parameter	Symbol	Rating	Unit
Reverse Voltage	V_R	12	V
Forward Current	I_{F}	150	mA
Peak Forward Current (Duty 1/10 @10ms)	I_{FP}	300	mA
Power Dissipation	Pd	500	mW
Electrostatic Discharge(HBM)*1	ESD	1000	V
Operating Temperature	Topr	-40 ~ +85	°C
Storage Temperature	Tstg	-40 ~ +90	°C
Soldering Temperature	Tsol	Reflow Soldering: 260 °C Hand Soldering: 350 °C f	

Notes: 1. The products are sensitive to static electricity and must be carefully taken when handling products.

Rev. 3 Everlight Electronics Co., Ltd. http://www.everlight.com Page: 3 of 12

Device No.:DSE-0008285 Prepared date: 27-May-2015 Prepared by: Tini Lin

> 狀態:Approved(正式發行) Ver.:3 Release Date:05/28/2015



Technical Data Sheet Top View LEDs

62-217D/Y7TC-AX2Z11Z150/2T

Electro-Optical Characteristics (Ta=25°C)

Parameter	Symbol	Min.	Тур.	Max.	Unit	Condition
Luminous Intensity	$I_{\rm v}$	2250		9100	mcd	I _F =150mA
Viewing Angle	2 0 1/2		120		deg	IF =150mA
Peak Wavelength	λ_{p}		591		nm	IF =150mA
Dominant Wavelength	λ_{d}	583		593	nm	IF =150mA
Spectrum Radiation Bandwidth	Δλ		20		nm	IF =150mA
Forward Voltage	V_{F}	1.7		2.7	V	IF =150mA
Reverse Current	I_R			10	μА	VR =12V
Temperature coefficient of λp	$TC_{\lambda p}$		0.06		nm/K	IF =150mA
Temperature coefficient of λd	$TC_{\lambda d}$		0.4		nm/K	IF =150mA
Temperature coefficient of V _F	TC _V		-2.3		mV/K	IF =150mA

Note:

1. Tolerance of Luminous Intensity: ±11%

2. Tolerance of Dominant Wavelength: ±1nm

3. Tolerance of Forward Voltage: ±0.1V

Rev. 3 Everlight Electronics Co., Ltd. http://www.everlight.com Page: 4 of 12



Technical Data Sheet Top View LEDs

62-217D/Y7TC-AX2Z11Z150/2T

Bin Range of Luminous Intensity

Bill Range of Luminous Intensity						
Bin Code	Min.	Max.	Unit	Condition		
X2	2250	2850				
Y1	2850	3600		I _F =150mA		
Y2	3600	4500				
Z01	4500	5700	mcd			
Z02	5700	7200				
Z11	7200	9100				

Notes: Tolerance of Luminous Intensity: ±11%

Bin Range of Dominant Wavelength

Group	Bin Code	Min.	Max.	Unit	Condition	
	A1	583	587	nm	I _F =150mA	
A	A2	587	590			
	A3	590	593			

Notes: Tolerance of Dominant Wavelength: ±1nm

Bin Range of Forward Voltage

Group	Bin Code	Min.	Max.	Unit	Condition	
В	B1	1.70	1.95			
	B2	1.95	2.20	V	I _F =150mA	
	В3	2.20	2.45	V		
	B4	2.45	2.70			

Notes: Tolerance of Forward Voltage: ±0.05V

Rev. 3 Everlight Electronics Co., Ltd. http://www.everlight.com Page: 5 of 12

Prepared date: 27-May-2015 Prepared by: Tini Lin Device No.:DSE-0008285

> 狀態:Approved(正式發行) Ver.:3 Release Date:05/28/2015

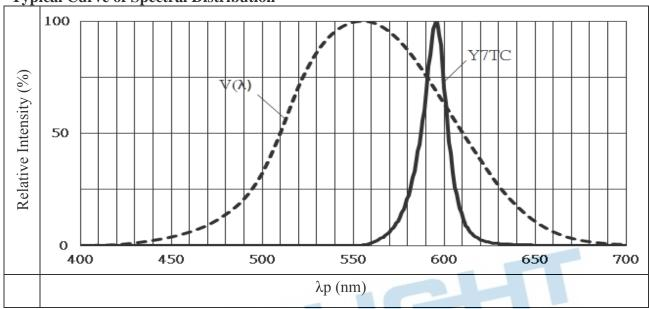


Technical Data Sheet Top View LEDs

62-217D/Y7TC-AX2Z11Z150/2T

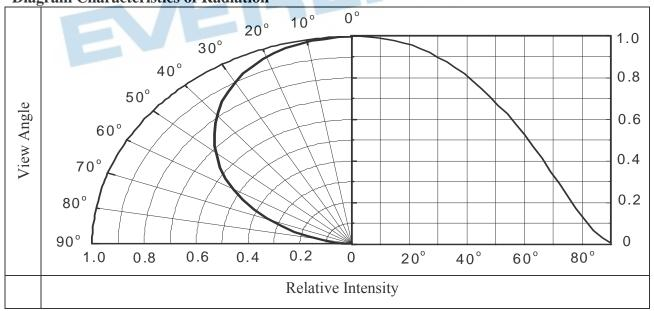
Typical Electro-Optical Characteristics Curves

Typical Curve of Spectral Distribution



Note: $V(\lambda)$ =Standard eye response curve





Rev. 3 Everlight Electronics Co., Ltd. http://www.everlight.com Page: 6 of 12

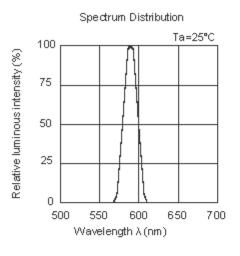
Prepared date: 27-May-2015 Device No.:DSE-0008285 Prepared by: Tini Lin

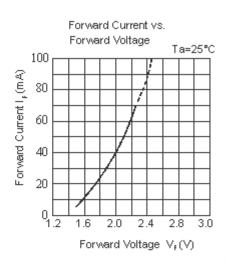


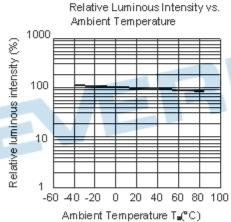
Technical Data Sheet Top View LEDs

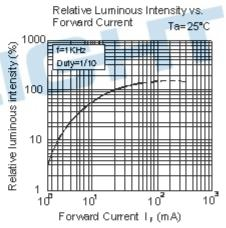
62-217D/Y7TC-AX2Z11Z150/2T

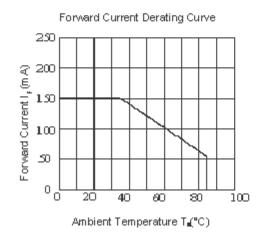
Typical Curve of Spectral Distribution

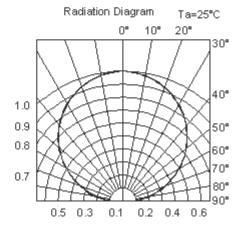












Page: 7 of 12 Everlight Electronics Co., Ltd. http://www.everlight.com Rev. 3



Technical Data Sheet Top View LEDs

62-217D/Y7TC-AX2Z11Z150/2T

Label Explanation

• CPN: Customer's Product Number

• P/N: Product Number

· QTY: Packing Quantity

• CAT: Luminous Intensity Rank

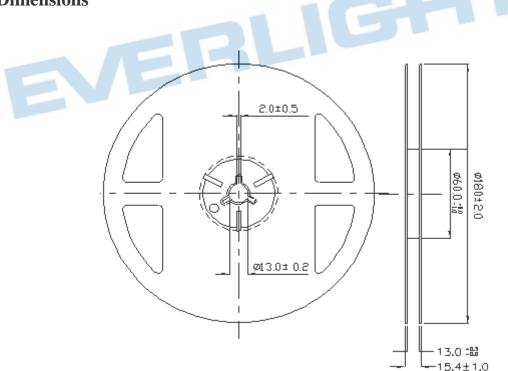
• HUE: Dom. Wavelength Rank

• REF: Forward Voltage Rank

· LOT No: Lot Number



Reel Dimensions



Note: The tolerance unless mentioned is ± 0.1 , unit = mm.

Everlight Electronics Co., Ltd. http://www.everlight.com Rev. 3 Page: 8 of 12

Device No.:DSE-0008285 Prepared date: 27-May-2015 Prepared by: Tini Lin

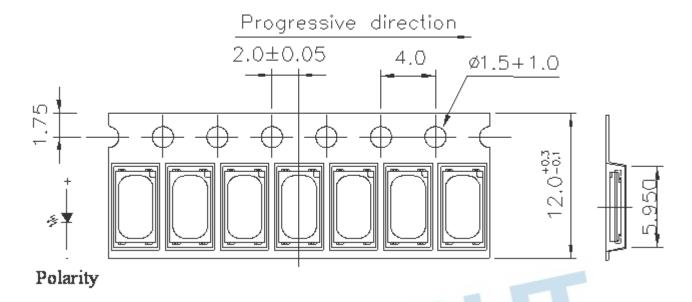
> Ver.:3 Release Date:05/28/2015 狀態:Approved(正式發行)



Technical Data Sheet Top View LEDs

62-217D/Y7TC-AX2Z11Z150/2T

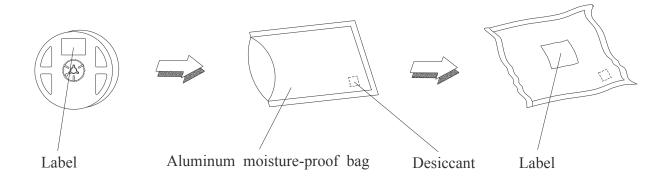
Carrier Tape Dimensions: Loaded Quantity 2000 pcs. Per Reel



Note: 1.The tolerance unless mentioned is ± 0.1 , unit = mm.

2. Minimum packing amount is 250/500/1000/2000 pcs per reel

Moisture Resistant Packaging



Rev. 3 Everlight Electronics Co., Ltd. http://www.everlight.com Page: 9 of 12



Technical Data Sheet Top View LEDs

62-217D/Y7TC-AX2Z11Z150/2T

Reliability Test Items and Conditions

The reliability of products shall be satisfied with items listed below.

Confidence level: 90%

LTPD: 10%

No.	Items	Test Condition	Test Hours/Cycles	Sample Size	Ac/Re
1	Reflow Soldering	Temp. : 260°C±5°C Min. 10sec.	6 Min.	22 PCS.	0/1
2	Temperature Cycle	$H: +100^{\circ}\mathbb{C}$ 15min \int 5 min $L: -40^{\circ}\mathbb{C}$ 15min	300 Cycles	22 PCS.	0/1
3	Thermal Shock	H:+100°C 5min ∫ 10 sec L:-10°C 5min	300 Cycles	22 PCS.	0/1
4	High Temperature Storage	Temp. : 100°℃	1000 Hrs.	22 PCS.	0/1
5	Low Temperature Storage	Temp. : -40°C	1000 Hrs.	22 PCS.	0/1
6	DC Operating Life	$I_F = 20 \text{ mA}$	1000 Hrs.	22 PCS.	0/1
7	High Temperature / High Humidity	85°C / 85%RH	1000 Hrs.	22 PCS.	0/1

Rev. 3 Page: 10 of 12 Everlight Electronics Co., Ltd. http://www.everlight.com

Device No.:DSE-0008285 Prepared date: 27-May-2015 Prepared by: Tini Lin

Ver.:3 Release Date:05/28/2015 狀態:Approved(正式發行)



Technical Data Sheet Top View LEDs

62-217D/Y7TC-AX2Z11Z150/2T

Precautions for Use

1. Over-current-proof

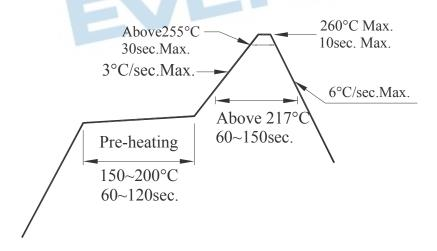
Customer must apply resistors for protection; otherwise slight voltage shift will cause big current change (Burn out will happen).

2. Storage

- 2.1 Don't open moisture proof bag before the products are ready to use.
- 2.2 Before opening the package: The LEDs should be kept at 30°C or less and 90%RH or less.
- 2.3 After opening the package: The LED's floor life is 72Hrs under 30°C or less and 60% RH or less. If unused LEDs remain, it should be stored in moisture proof packages.
- 2.4 If the moisture absorbent material (silica gel) has faded away or the LEDs have exceeded the storage time, baking treatment should be performed using the following conditions. baking treatment: 60±5°C for 24 hours

3. Soldering Condition

3.1 Pb-free solder temperature profile:



- 3.2 Reflow soldering should not be done more than two times.
- 3.3 When soldering, do not put stress on the LEDs during heating.
- 3.4 After soldering, do not warp the circuit board.

Everlight Electronics Co., Ltd. http://www.everlight.com Rev. 3 Page: 11 of 12



Technical Data Sheet Top View LEDs

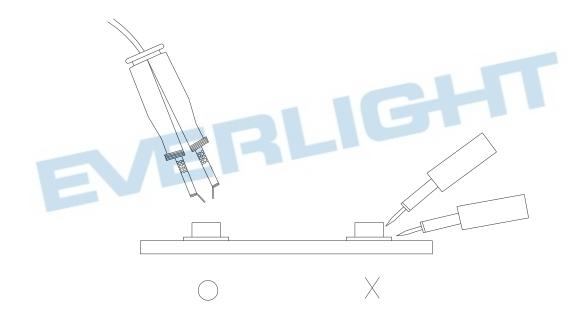
62-217D/Y7TC-AX2Z11Z150/2T

4. Soldering Iron

Each terminal is to go to the tip of soldering iron temperature less than 350°C for 3 seconds within once in less than the soldering iron capacity 25W. Leave two seconds and more intervals, and do soldering of each terminal. Be careful because the damage of the product is often started at the time of the hand solder.

5. Repairing

Repair should not be done after the LEDs have been soldered. When repairing is unavoidable, a double-head soldering iron should be used (as below figure). It should be confirmed beforehand whether the characteristics of the LEDs will or will not be damaged by repairing.



EVERLIGHT ELECTRONICS CO., LTD.

Office: No 25, Lane 76, Sec 3, Chung Yang Rd, Tucheng, Taipei 236, Taiwan, R.O.C

Tel: 886-2-2267-2000, 2267-9936

Fax: 886-2267-6244, 2267-6189, 2267-6306

http://www.everlight.com

Everlight Electronics Co., Ltd. http://www.everlight.com Rev. 3 Page: 12 of 12

Device No.:DSE-0008285 Prepared date: 27-May-2015 Prepared by: Tini Lin

> Ver.:3 Release Date:05/28/2015 狀態:Approved(正式發行)