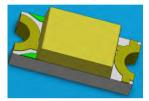


DATASHEET

3215 Package PIN Photodiode EAPDST3215A1



Features

- Fast response time
- High photo sensitivity
- Small junction capacitance
- Package in 8mm tape in "7" diameter reel
- Pb free
- The product itself will remain within RoHS compliant version.

Descriptions

• EAPDST3215A1 is a high speed and high sensitive PIN photodiode in miniature flat top view lens SMD package and it is molded in a water clear epoxy. The device is spectrally matched to infrared emitting diode.

Applications

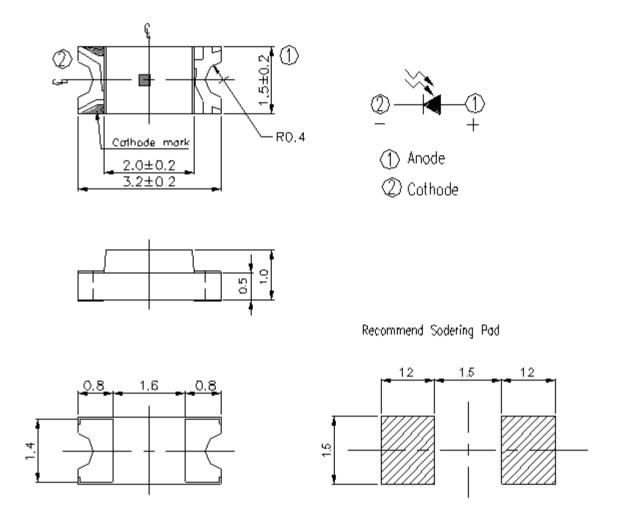
- High speed photo detector
- Copier
- Game machine

Device Selection Guide

Part Category	Chip Material	Resin Color
PD	Silicon	Water Clear



Package Dimensions



Notes: 1.All dimensions are in millimeters 2.Tolerances unless dimensions ±0.1mm

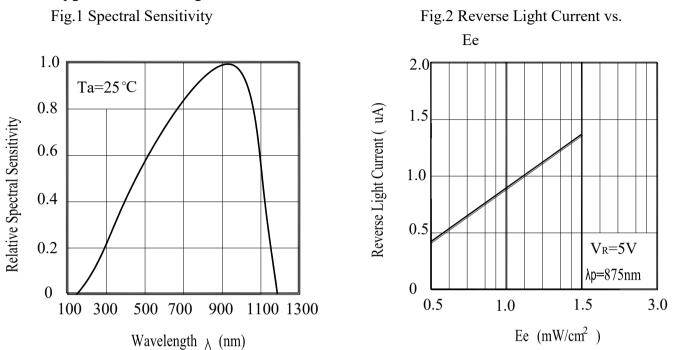
Absolute Maximum Ratings (Ta=25°C)

Parameter	Symbol	Rating	Unit	
Reverse Voltage	V _R	32	mA	
Operating Temperature	T _{opr}	-25 ~ +85	°C	
Storage Temperature	T _{stg}	$-40 \sim +85$	°C	
Soldering Temperature *1	T _{sol}	260	°C	
Power Dissipation at(or below) 25°C Free Air Temperature	P _d	150	mW	

Notes: *1:Soldering time \leq 5 seconds.

Electro-Optical Characteristics (Ta=25°C)

Parameter	Symbol	Condition	Min	Тур	Max	Unit
Rang Of Spectral Bandwidth	λ 0.5		400		1100	nm
Wavelength Of Peak Sensitivity	λ Ρ			940		nm
Open-Circuit Voltage	V _{OC}	Ee=5mW /cm ² λ_{P} =940nm		0.42		V
Short-Circuit Current	I _{SC}	$\frac{\text{Ee}=1\text{mW}/\text{cm}^2}{\lambda_{\text{P}}=875\text{nm}}$		0.9		μA
Reverse Light Current	IL	$Ee=1mW / cm^{2}$ $\lambda_{P}=875nm$ $V_{R}=5V$	0.2	0.9		μA
Dark Current	ID	$\begin{array}{c} \text{Ee=0mW / cm}^2\\ \text{V}_{\text{R}}=10\text{V} \end{array}$			10	nA
Reverse Breakdown Voltage	V _{BR}	$\begin{array}{c} \text{Ee=0mW / cm}^2\\ \text{I}_{\text{R}}\text{=}100 \ \mu \ \text{A} \end{array}$	32	170		V



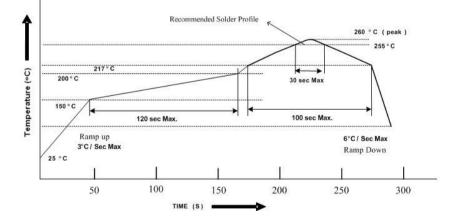
Typical Electro-Optical Characteristics Curves

Precautions For Use

1. Over-current-proof

Customer must apply resistors for protection, otherwise slight voltage shift will cause big current change (Burn out will happen).

- 2. Storage
 - 2.1 Do not open moisture proof bag before the products are ready to use.
 - 2.2 Before opening the package, the LEDs should be kept at 30° C or less and 90% RH or less.
 - 2.3 The LEDs should be used within a year.
 - 2.4 After opening the package, the LEDs should be kept at 30° C or less and 60%RH or less.
 - 2.5 The LEDs should be used within 168 hours (7 days) after opening the package.
 - 2.6 If the moisture absorbent material (silica gel) has faded away or the LEDs have exceeded the storage time, baking treatment should be performed using the following conditions.
 Baking treatment : 60±5°C for 48 hours.
- 3. Soldering Condition
- 3.1 Lead solder temperature profile



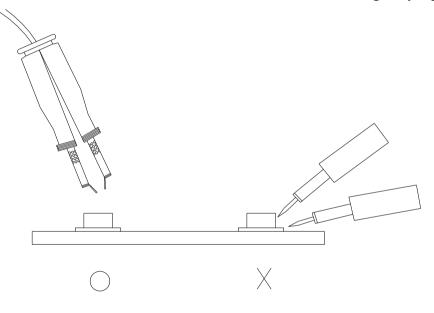
- 3.2 Reflow soldering should not be done more than two times.
- 3.3 When soldering, do not put stress on the LEDs during heating.
- 3.4 After soldering, do not warp the circuit board.

4.Soldering Iron

Each terminal is to go to the tip of soldering iron temperature less than 350° C for 3 seconds within once in less than the soldering iron capacity 25W. Leave two seconds and more intervals, and do soldering of each terminal. Be careful because the damage of the product is often started at the time of the hand solder.

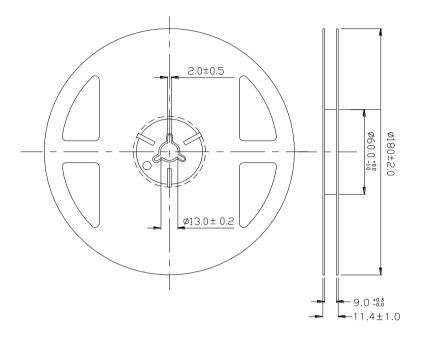
5.Repairing

Repair should not be done after the LEDs have been soldered. When repairing is unavoidable, a double-head soldering iron should be used (as below figure). It should be confirmed beforehand whether the characteristics of the LEDs will or will not be damaged by repairing.



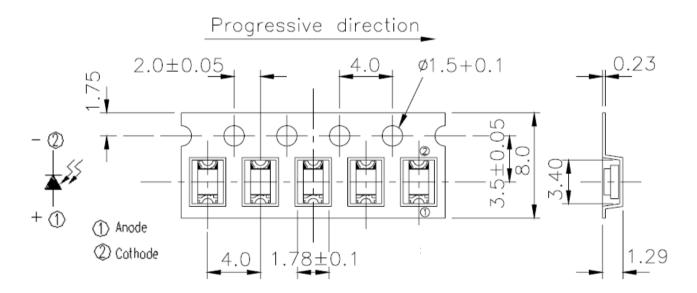


Reel Dimensions



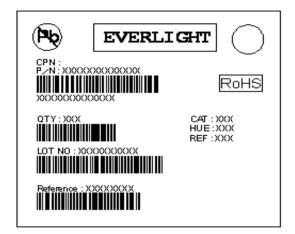
Note: The tolerances unless mentioned is ± 0.1 mm, Unit = mm

Carrier Tape Dimensions: (Quantity: 2000 PCS /reel)



Note: The tolerances unless mentioned is ± 0.1 mm, Unit = mm

Label Form Specification



CPN: Customer's Production Number P/N : Production Number QTY: Packing Quantity CAT: Ranks HUE: Peak Wavelength REF: Reference LOT No: Lot Number

Notes

- 1. Above specification may be changed without notice. EVERLIGHT will reserve authority on material change for above specification.
- 2. When using this product, please observe the absolute maximum ratings and the instructions for using outlined in these specification sheets. EVERLIGHT assumes no responsibility for any damage resulting from use of the product which does not comply with the absolute maximum ratings and the instructions included in these specification sheets.
- These specification sheets include materials protected under copyright of EVERLIGHT corporation. Please don't reproduce or cause anyone to reproduce them without EVERLIGHT's consent.