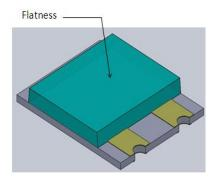


DATASHEET

SMD • OXIMETER

EAPDST6048A0



Features

- Fast response time
- High photo sensitivity
- Small junction capacitance
- Pb free
- The product itself will remain within RoHS compliant version.

Descriptions

• EAPDST6048A0 is a high speed and high sensitive PIN photodiode in miniature flat top view lens SMD package and it is molded in a black epoxy. The device is Spectrally matched to infrared emitting diode.

Applications

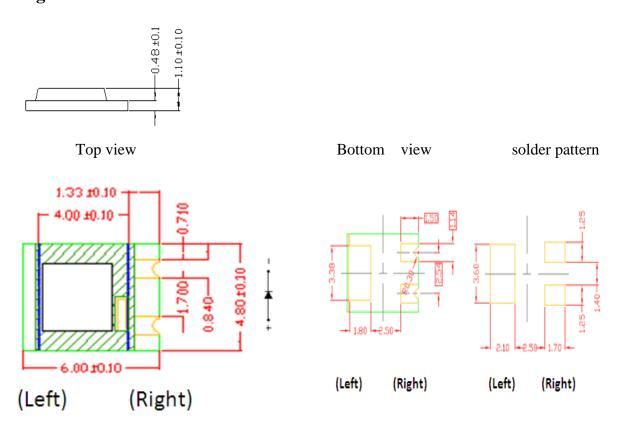
- High speed photo detector
- Copier
- Game machine



Device Selection Guide

LED Part No.	Chip	I ama Calam
	Material	Lens Color
EAPDST6048A0	Silicon	Water clear

Package Dimensions



Notes: 1. All dimensions are in millimeters

2.Tolerances unless dimensions ±0.1mm

Absolute Maximum Ratings (Ta=25°C)

Parameter	nmeter Symbol		Unit	
Reverse Voltage	V_R	32	V	
Operating Temperature	$T_{ m opr}$	-25 +85	$^{\circ}\mathbb{C}$	
Storage Temperature	${ m T_{stg}}$	-25 +85	$^{\circ}\mathbb{C}$	
Soldering Temperature	$T_{\rm sol}$	260	$^{\circ}\mathbb{C}$	
Power Dissipation at(or below) 25°C Free Air Temperature	P_{c}	150	mW	



Electro-Optical Characteristics (Ta=25°C)

Parameter	Symbol	Condition	Min	Тур	Max	Unit
Range Of Spectral Bandwidth	λ 0.1		420		1100	nm
Wavelength Of Peak Sensitivity	λР			940		nm
Open-Circuit Voltage	V _{OC}	$Ee=1mW/cm^2$ $\lambda_P=875nm$		0.35		V
Short-Circuit Current	I_{SC}	$Ee=1mW/cm^2$ $\lambda_{P}=875nm$		32.0		μ A
Reverse Light Current	I_L	$Ee=1mW/cm^{2}$ $\lambda_{P}=875nm$ $V_{R}=5V$	17.0	33.5		μΑ
		$Ee=1mW/cm^2$ $\lambda_P=940nm$ $V_R=5V$		37.0		
Dark Current	I_D	$\begin{array}{c} \text{Ee=0mW/cm}^2\\ \text{V}_{\text{R}} = 10\text{V} \end{array}$			20	nA
Reverse Breakdown Voltage	V_{BR}	Ee=0mW /cm ² I_R =100 μ A	33	170		V
Forward Voltage	V_{F}	I _F =20mA	0.5		1.3	V
Total Capacitance	Ct	$\begin{array}{c} \text{Ee=0mW/cm}^2\\ \text{f=1MHz}\\ \text{V}_{\text{R}}\text{=3V} \end{array}$		44		pF
Rise Time	t _r	$V_{R}=5V$ $R_{L}=1000\Omega$		50		
Fall Time	t_{f}			50		ns
View Angle	2 0 1/2	V _R =5V		125		deg



Typical Electro-Optical Characteristics Curves

Fig.1 Power Dissipation vs.

Ambient Temperature

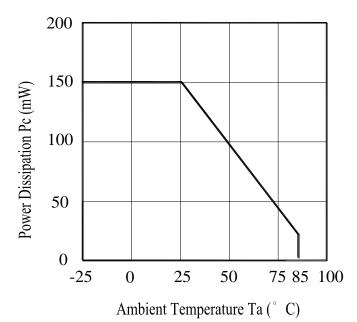


Fig.2 Spectral Sensitivity

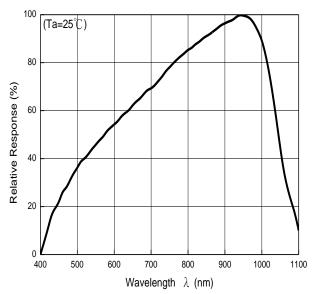


Fig.3 Dark Current vs.

Ambient Temperature

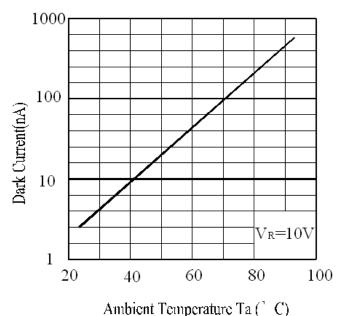
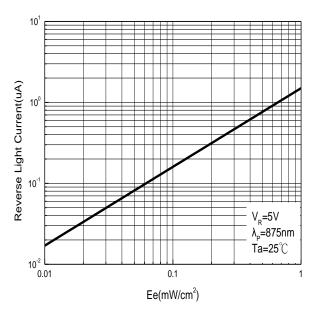


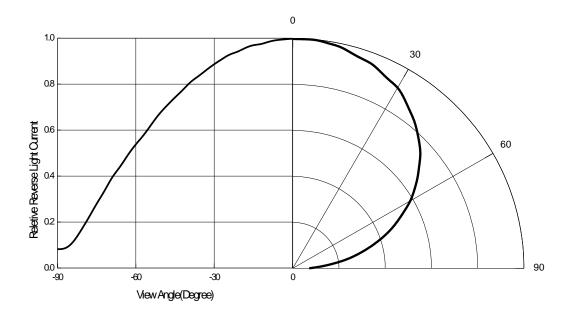
Fig.4 Reverse Light Current vs. Ee





Typical Electro-Optical Characteristics Curves

Fig.5 Relative Light Current vs. Angular Displacement





Precautions For Use

1. Over-current-proof

Customer must apply resistors for protection , otherwise slight voltage shift will cause big current change (Burn out will happen).

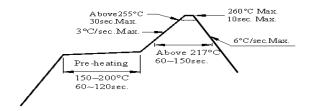
2. Storage

- 2.1 Do not open moisture proof bag before the products are ready to use.
- 2.2 Before opening the package, the Photodiode should be kept at 30°C or less and 90%RH or less.
- 2.3 The Photodiode should be used within a year.
- 2.4 After opening the package, the Photodiode should be kept at 30°C or less and 70%RH or less.
- 2.5 The Photodiode should be used within 72hours (3 days) after opening the package.
- 2.6 If the moisture absorbent material (silica gel) has faded away or the Photodiode have exceeded the storage time, baking treatment should be performed using the following conditions.

Baking treatment : $60\pm5^{\circ}$ C for 24 hours.

3. Soldering Condition

3.1 Lead solder temperature profile



- 3.2 Reflow soldering should not be done more than two times.
- 3.3 When soldering, do not put stress on the Photodiode during heating.
- 3.4 After soldering, do not warp the circuit board.

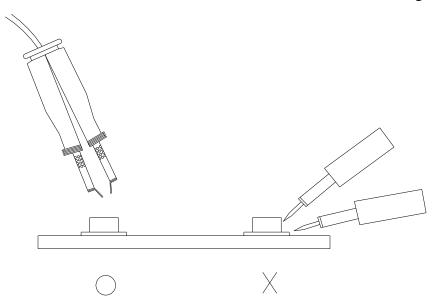


4. Soldering Iron

Each terminal is to go to the tip of soldering iron temperature less than 350° C for 3 seconds within once in less than the soldering iron capacity 25W. Leave two seconds and more intervals, and do soldering of each terminal. Be careful because the damage of the product is often started at the time of the hand solder.

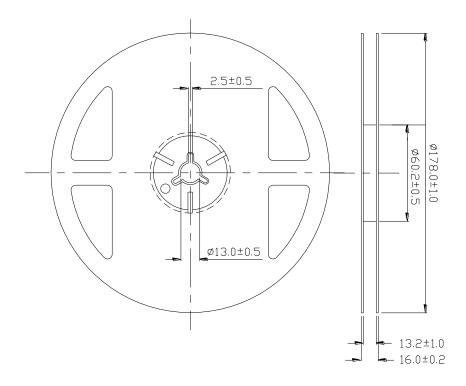
5.Repairing

Repair should not be done after the Photodiode have been soldered. When repairing is unavoidable, a double-head soldering iron should be used (as below figure). It should be confirmed beforehand whether the characteristics of the Photodiode will or will not be damaged by repairing.

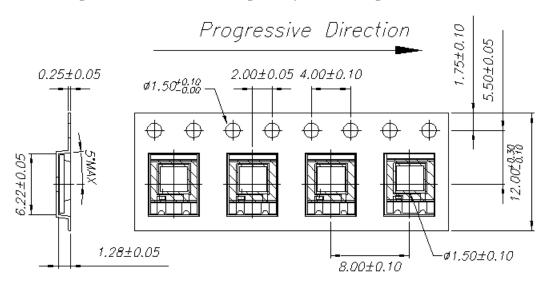




Package Dimensions



Carrier Tape Dimensions: Loaded quantity 1000 PCS per reel.

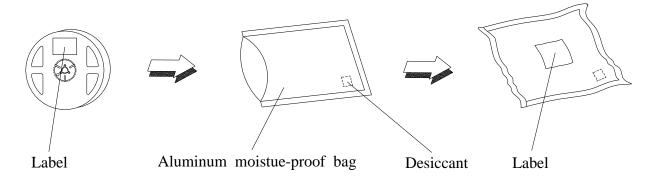


Note: 1. Dimensions are in millimeters


2. The tolerances unless mentioned is ± 0.1 mm



Moisture Resistant Packaging



Label Form Specification



CPN: Customer's Production Number

P/N : Production Number QTY: Packing Quantity

CAT: Ranks

HUE: Peak Wavelength

REF: Reference

LOT No: Lot Number

MADE IN TAIWAN: Production Place

Notes

- 1. Above specification may be changed without notice. EVERLIGHT will reserve authority on material change for above specification.
- 2. When using this product, please observe the absolute maximum ratings and the instructions for using outlined in these specification sheets. EVERLIGHT assumes no responsibility for any damage resulting from use of the product which does not comply with the absolute maximum ratings and the instructions included in these specification sheets.
- These specification sheets include materials protected under copyright of EVERLIGHT
 corporation. Please don't reproduce or cause anyone to reproduce them without EVERLIGHT's
 consent.