

DATASHEET

Technical Data Sheet Top Phototransistor EAPPL3527A1

Features

- Fast response time
- High photo sensitivity
- Small junction capacitance
- Compatible with infrared and vapor phase reflow solder process.
- Pb free
- The product itself will remain within RoHS compliant version.

Description

• EAPPL3527A1 is a high speed silicon NPN epitaxial planar phototransistor in a compact surface-mountable package. It's compatible with automatic placement equipment and can withstand IR reflow, vapor phase reflow, and wave solder processes.

Applications

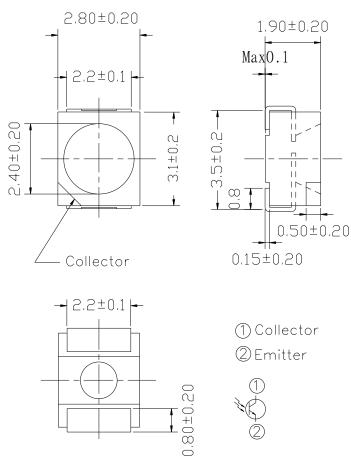
- Miniature switch
- Counters and sorter
- Position sensor
- Infrared applied system
- Encoder

Device Selection Guide

Device No.	Chip Material	Lens Color	
EAPPL3527A1	Silicon	Water clear	



Package Dimensions



Absolute Maximum Ratings (Ta=25°C)

Parameter	Symbol	Rating	Unit
Collector-Emitter Voltage	V_{CEO}	30	V
Emitter-Collector-Voltage	V_{ECO}	5	V
Collector Current	I_{C}	20	mA
Operating Temperature	T_{opr}	-25 ~ +85	$^{\circ}\!\mathbb{C}$
Storage Temperature	T_{stg}	-40 ~ +85	$^{\circ}\!\mathbb{C}$
Soldering Temperature	T_{sol}	260	$^{\circ}\!\mathbb{C}$
Power Dissipation at(or below) 25°C Free Air Temperature	P _c	75	mW

Notes: *1:Soldering time ≤ 5 seconds.

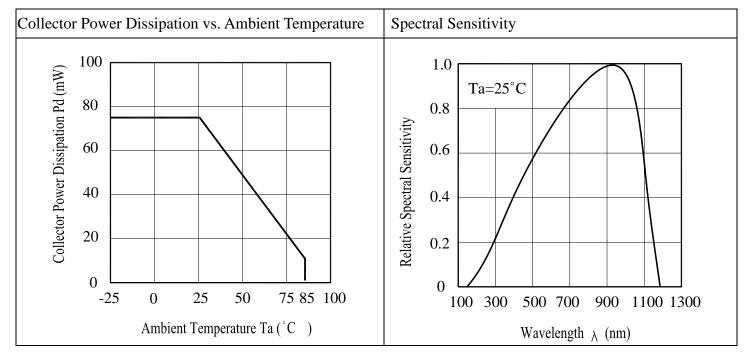


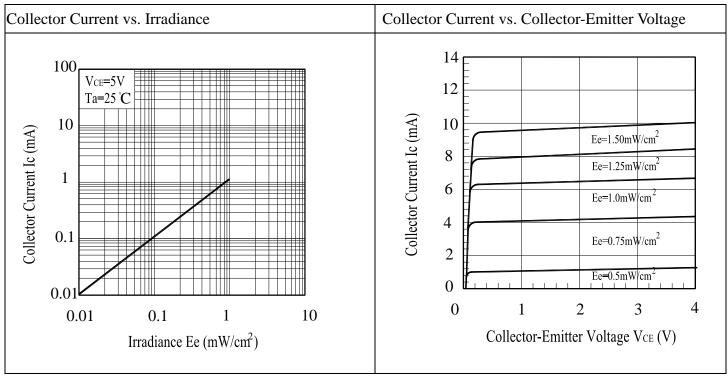
Electro-Optical Characteristics (Ta=25°C)

Parameter	Symbol	Min.	Тур.	Max.	Unit	Condition
Rang Of Spectral Bandwidth	λ 0.5	400		1100	nm	
Wavelength Of Peak Sensitivity	λ _P		940		nm	
Collector-Emitter Breakdown Voltage	BV _{CEO}	30			V	$I_C=100\mu$ A Ee=0mW/cm ²
Emitter-Collector Breakdown Voltage	BV _{ECO}	5			V	$I_E=100\mu$ A $Ee=0$ mW/cm ²
Collector-Emitter Saturation Voltage	V _{CE(sat)}			0.4	V	I _C =2mA Ee=1mW/cm ²
Collector Dark Current	I_{CEO}			100	nA	$V_{CE}=20V$ $Ee=0mW/cm^2$
On State Collector Current	I _{C(ON)}	0.3	1.0		mA	$V_{CE}=5V$ Ee=1mW/cm ²
Rise Time	t _r		15		2	$V_{\text{CE}}=5V$
Fall Time	t_{f}		15		μS	$I_{C}=1 \text{mA}$ $R_{L}=1000\Omega$



Typical Electrical/Optical/Characteristics Curves for IR







Precautions For Use

1. Over-current-proof

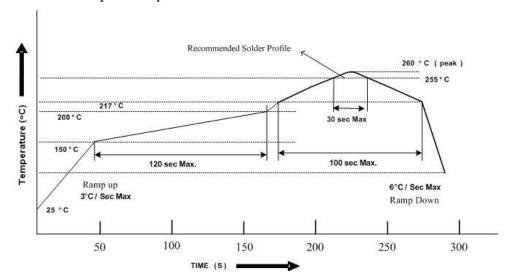
Customer must apply resistors for protection, otherwise slight voltage shift will cause big current change (Burn out will happen).

2. Storage

- 2.1 Do not open moisture proof bag before the products are ready to use.
- 2.2 Shelf life in sealed bag from the bag seal date: 12 months at < 40 °C and < 90% RH.
- 2.3 After opening the package, the LEDs must be kept at $\leq 30^{\circ}$ C and $\leq 60\%$ RH, and used within a year.
- 2.4 If the moisture absorbent material (silica gel) has faded away or the LEDs have exceeded the storage time. Baking treatment is required, refer to IPC/JEDEC J-STD-033 for bake procedure or recommend the conditions: 60 ± 5 °C for Min.24 hours.

3. Soldering Condition

3.1 Pb-free solder temperature profile



- 3.2 Reflow soldering should not be done more than two times.
- 3.3 When soldering, do not put stress on the LEDs during heating.
- 3.4 After soldering, do not warp the circuit board.

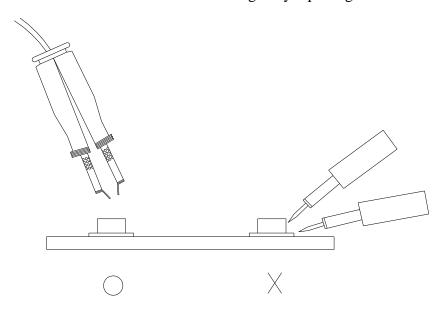


4. Soldering Iron

Each terminal is to go to the tip of soldering iron temperature less than 350°C for 3 seconds within once in less than the soldering iron capacity 25W. Leave two seconds and more intervals, and do soldering of each terminal. Be careful because the damage of the product is often started at the time of the hand solder.

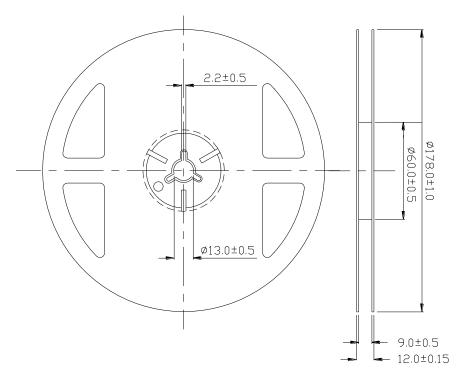
5. Repairing

Repair should not be done after the LEDs have been soldered. When repairing is unavoidable, a double-head soldering iron should be used (as below figure). It should be confirmed beforehand whether the characteristics of the LEDs will or will not be damaged by repairing.



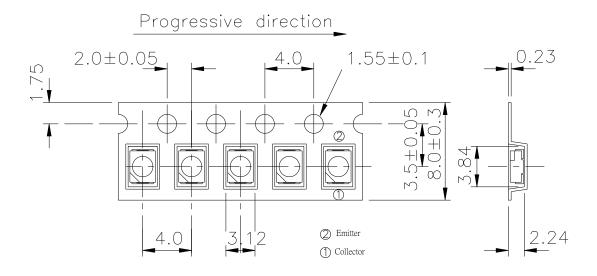


Package Dimensions



Note: The tolerances unless mentioned is ± 0.1 mm, Unit = mm

2. Carrier Tape Dimensions:(Quantity: 2000pcs/reel)

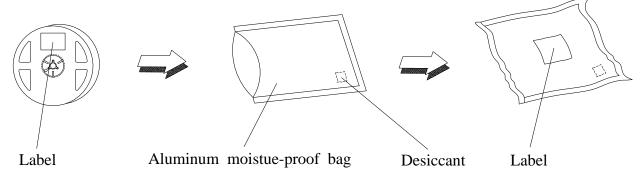


TOLERANCES UNLESS DIMENSION±0.1 ANGLE±0.5 UNIT:mm

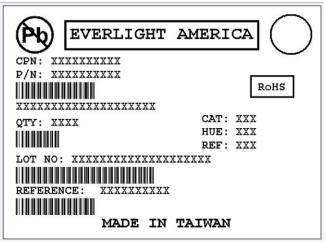
Note: The tolerances unless mentioned is ± 0.1 mm, Unit = mm



Packing Procedure



Label Form Specification



CPN: Customer's Production Number

P/N : Production Number QTY: Packing Quantity

CAT: Ranks

HUE: Peak Wavelength

REF: Reference

LOT No: Lot Number

MADE IN TAIWAN: Production Place

Notes

- 1. Above specification may be changed without notice. Everlight Americas will reserve authority on material change for above specification.
- 2. When using this product, please observe the absolute maximum ratings and the instructions for using outlined in these specification sheets. Everlight Americas assumes no responsibility for any damage resulting from use of the product which does not comply with the absolute maximum ratings and the instructions included in these specification sheets.
- 3. These specification sheets include materials protected under copyright of Everlight Americas corporation. Please don't reproduce or cause anyone to reproduce them without Everlight Americas's consent.