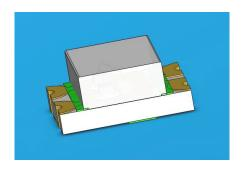


DATASHEET

SMD • B EAST1916RGA1



Features

- . Package in 8mm tape on 7" diameter reel.
- . Compatible with automatic placement equipment.
- . Compatible with infrared and vapor phase reflow solder process.
- . Multi -color type.
- . Pb-free.
- . The product itself will remain within RoHS compliant version
- . Compliance with EU REACH
- . Compliance Halogen Free .(Br <900 ppm ,Cl <900 ppm , Br+Cl < 1500 ppm).

Description

- . The SMD LED is much smaller than lead frame type components, thus enable smaller board size, higher packing density, reduced storage space and finally smaller equipment to be obtained.
- . Besides, lightweight makes them ideal for miniature applications. etc.

Applications

- . Backlighting in dashboard and switch.
- . Telecommunication: indicator and backlighting in telephone and fax.
- . Flat backlight for LCD, switch and symbol.
- . General use.



Device Selection Guide

Device Selection Guide						
Chip Type	Chip Materials	En	nitted Color	Resin Color		
R6	AlGalnP	Brilliant	Red	Water Clear		
GH	InGaN	Brilliant	Green			
Absolute Maximum Ratings (Ta=25°C)						
Parameter	Symbol	Code	Rating	Unit		
Forward Current	lf	R6	25			
		GH	25	− mA		
Peak Forward Current (Duty 1/10 @1KHz)	lfp	R6	60			
		GH	100	− mA		
Power Dissipation	Pd	R6	60			
		GH	95	- mW		
Electrostatic Discharge	ESDнвм	R6	2000			
		GH	150	- V		
Operating Temperature	Topr		-40 ~ +85	$^{\circ}$ C		
Storage Temperature	Tstg		-40 ~ +90	$^{\circ}\mathbb{C}$		
Soldering Temperature	Tsol		Reflow Soldering : 260 Hand Soldering : 350			



Electro-Optical Characteristics (Ta=25°C)

Parameter	Symbol	Code	Min.	Тур.	Max.	Unit	Condition
Luminous Intensity	lv	R6	14.5	20.0		- mcd	_
		GH	45.0	65.0		med	
Viewing Angle	2θ _{1/2}			130		deg	_
Peak Wavelength	λр	R6		632		- nm	- I⊧=5mA -
		GH		518			
Dominant Wavelength	λd	R6	617.5		629.5	- nm	
		GH	517.5		533.5		
Spectrum Radiation Bandwidth	△ λ -	R6		20		- nm	
		GH		35			
Forward Voltage	V _F —	R6		1.9	2.3	- V	
		GH		2.9	3.4		
Reverse Current	I _R	R6			10	– µА	V _R =5V
		GH			50		

Note:

^{1.}Tolerance of Luminous Intensity: ±11%

^{2.} Tolerance of Dominant Wavelength ±1nm

^{3.}Reverse Voltage(VR) Condition is applied to IR test only The device is not designed for reverse operation



Bin Range Of Dom. Wavelength

R6

Bin Code	Min.	Max.	Unit	Condition
1	617.5	621.5	_	
2	621.5	625.5	nm	I _F =5mA
3	625.5	629.5	_	

Bin Range Of Dom. Wavelength GH

Bin Code	Min.	Max.	Unit	Condition
1	517.5	525.5	- nm	I _F =5mA
2	525.5	533.5		

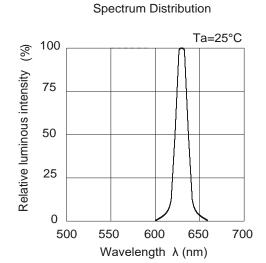
Note:

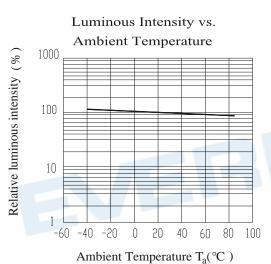
^{1.}Tolerance of Dominant Wavelength ±1nm

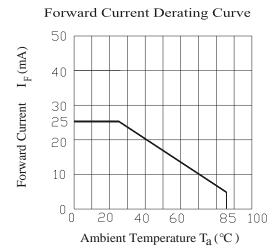


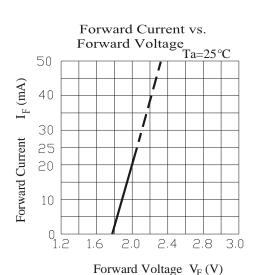


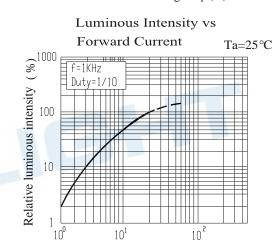
Typical Electro-Optical Characteristics Curves R6



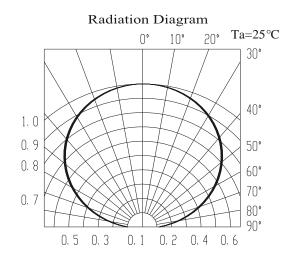






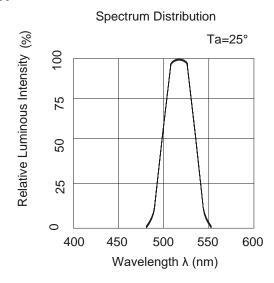


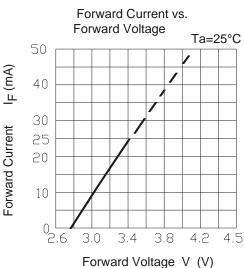


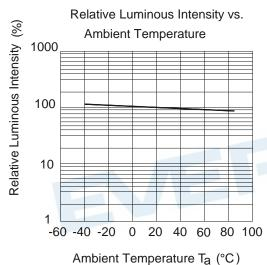


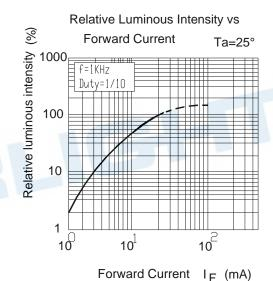


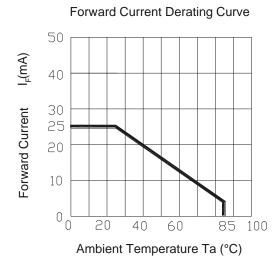
Typical Electro-Optical Characteristics Curves GH

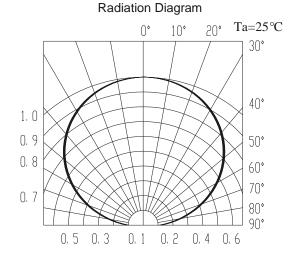






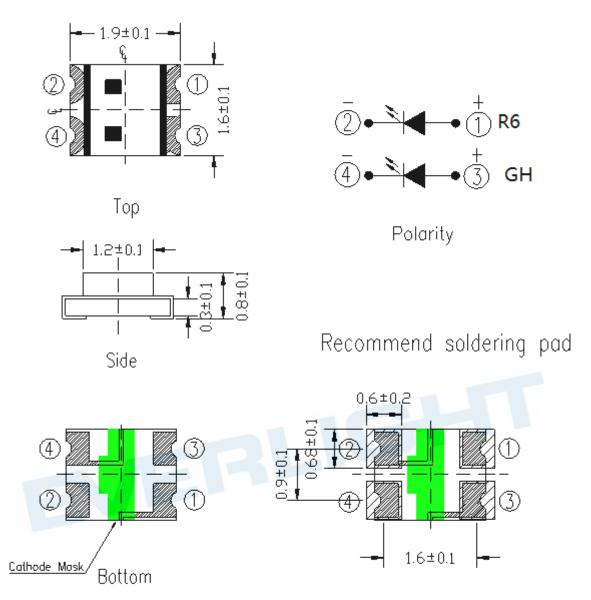








Package Dimension




Suggested pad dimension is just for reference only. Please modify the pad dimension based on individual need.

Note: Tolerances unless mentioned ±0.1mm. Unit = mm

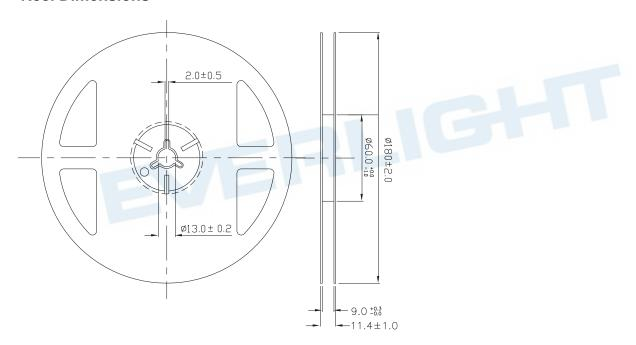


Moisture Resistant Packing Materials Label Explanation



- · CPN: Customer's Product Number
- P/N: Product Number
- · QTY: Packing Quantity
- · CAT: Luminous Intensity Rank
- · HUE: Chromaticity Coordinates & Dom. Wavelength Rank
- REF: Forward Voltage Rank
- · LOT No: Lot Number

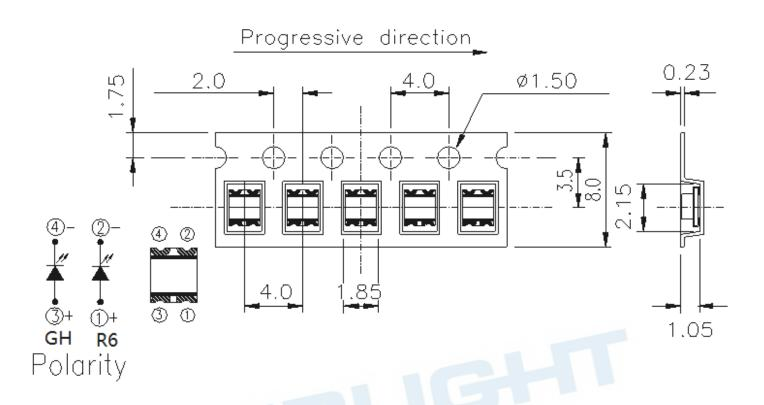
Reel Dimensions



Note: The tolerances unless mentioned is ± 0.1 mm ,Unit = mm

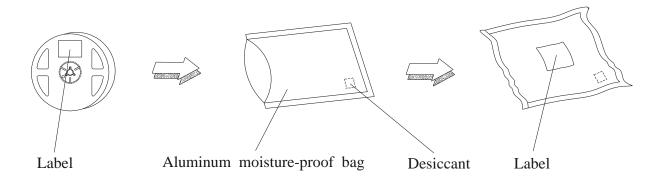


Carrier Tape Dimensions: Loaded quantity 2000 PCS per reel



Note: The tolerances unless mentioned is ± 0.1 mm ,Unit = mm

Moisture Resistant Packaging





Precautions For Use

1. Over-current-proof

Customer must apply resistors for protection, otherwise slight voltage shift will cause big current change (Burn out will happen).

2. Storage

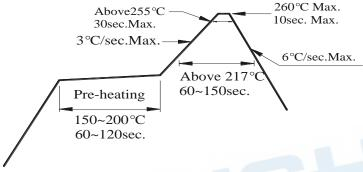
- 2.1 Do not open moisture proof bag before the products are ready to use.
- 2.2 After opening the package: The LEDs should be kept at 30℃ or less and 60%RH or less.
- 2.3 The LEDs should be used within 168 hours (7days) after opening the package.

If unused LEDs remain, it should be stored in moisture proof packages.

2.4 If the moisture absorbent material (silica gel) has faded away or the LEDs have exceeded the storage time, baking treatment should be performed using the following conditions. Baking treatment: $60\pm5^{\circ}$ C for 24 hours.

3. Soldering Condition

3.1 Pb-free solder temperature profile



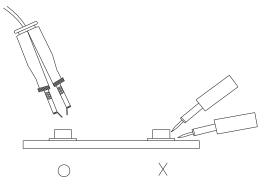
- 3.2 Reflow soldering should not be done more than two times.
- 3.3 When soldering, do not put stress on the LEDs during heating.
- 3.4 After soldering, do not warp the circuit board.

4. Soldering Iron

Each terminal is to go to the tip of soldering iron temperature less than 350° C for 3 seconds within once in less than the soldering iron capacity 25W. Leave two seconds and more intervals, and do soldering of each terminal. Be careful because the damage of the product is often started at the time of the hand solder.

5.Repairing

Repair should not be done after the LEDs have been soldered. When repairing is unavoidable, a double-head soldering iron should be used (as below figure). It should be confirmed beforehand whether the characteristics of the LEDs will or will not be damaged by repairing.





Application Restrictions

High reliability applications such as military/aerospace, automotive safety/security systems, and medical equipment may require different product. If you have any concerns, please contact Everlight Americas before using this product in your application. This specification guarantees the quality and performance of the product as an individual component. Do not use this product beyond the specification described in this document.





DISCLAIMER

- 1. EVERLIGHT reserves the right(s) on the adjustment of product material mix for the specification.
- 2. The product meets EVERLIGHT published specification for a period of twelve (12) months from date of shipment.
- 3. The graphs shown in this datasheet are representing typical data only and do not show guaranteed values.
- 4. When using this product, please observe the absolute maximum ratings and the instructions for using outlined in these specification sheets. EVERLIGHT assumes no responsibility for any damage resulting from the use of the product which does not comply with the absolute maximum ratings and the instructions included in these specification sheets.
- 5. These specification sheets include materials protected under copyright of EVERLIGHT. Reproduction in any form is prohibited without obtaining EVERLIGHT's prior consent.
- 6. This product is not intended to be used for military, aircraft, automotive, medical, life sustaining or life saving applications or any other application which can result in human injury or death. Please contact authorized Everlight sales agent for special application request.

