


DATASHEET

RGB Color Light Sensor Surface - Mount EACLSST3227A2/ EACLSST3227A1/ EACLSST3227A0



Features

- Surface-mount plastic package
- High sensitivity for Red, Green, and Blue light source EACLSST3227A2 (λ p= 620nm, Red) EACLSST3227A1 (λ p= 550nm, Green) EACLSST3227A0 (λ p= 470nm, Blue)
- Good stable analog output with temperature shift
- Size: 3.2mm (L)*2.7mm (W)*1.1mm (H)
- Operating temperature performance, -40°C to 85°C
- Active area: 1.8 mm²
- •The product itself will remain within RoHS compliant version
- •Compliance with EU REACH.
- •Compliance Halogen Free(Br < 900ppm, Cl < 900ppm, Br+Cl < 1500ppm)

Description

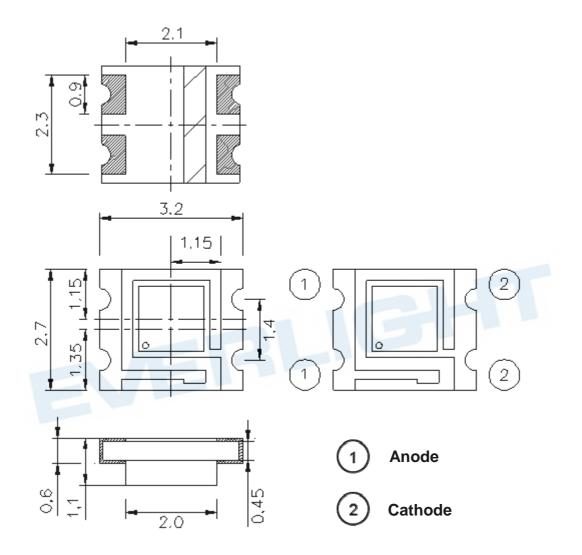
EACLSST3227 series color sensor device is one channel Si photodiode sensitivity to Red, Green and Blue region spectrum in miniature SMD package. Everlight Americas color sensor series product is the good effective and low cost solution to white color balance, color detection and color management applications.

Applications

- Color adjustment for LED back light system
- Color adjustment for LED projector
- Color detection
- White balance adjustment
- Consumer and mobile appliances



Package Dimensions



Notes:

- 1. All dimensions are in millimeters
- 2. Tolerances unless dimensions ±0.1mm

Absolute Maximum Ratings

Parameter	Symbol	Condition	Rating	Unit
Reverse Breakdown Voltage	V _{BR}	I _R =100uA	35	V
Forward Voltage	VF	I _F =10mA	0.5~1.3	V
Operating Temperature	Topr		-40~+85	°C
Storage Temperature	Tstq		40~+85	°C
Soldering Temperature [Note]	Tsol		260	°C

Note : Soldering time \leq 5 seconds

Electro-Optical Characteristics (Ta=25°C)

Red Color Sensor : EACLSST3227A2

Parameter	Symbol	Min.	Тур.	Max.	Unit	Condition
Peak Sensitivity Wavelength	λ_{p}		620		nm	
Short-Circuit Current	Isc	-	0.086		uA	E _v =100Lux V _R =0V [Note]
Light Current	I _{L1}	Ś.,	0.091			V _R =5V E _V =100Lux [Note]
	IL2		0.83		— uA	V _R =5V E _v =1000Lux [Note]
Reverse Dark Current	ID		2	10	nA	V _R =10V E _V =0Lux
Total Capacitance	Ct		12		pF	V _R =5V Ee=0mW/cm ² f=1MHz

Note : White Fluorescent light (Color Temperature = 6500K) is used as light source.

Green Color Sensor : EACLSST3227A1

Parameter	Symbol	Min.	Тур.	Max.	Unit	Condition
Peak Sensitivity Wavelength	λρ		550		nm	
Short-Circuit Current	Isc		0.075		uA	Ev=100Lux V _R =0V [Note]
Light Current	IL1		0.082		—— uA	V _R =5V E _V =100Lux [Note]
	I _{L2}		0.72			V _R =5V E _V =1000Lux [Note]
Reverse Dark Current	lo		2	10	nA	V _R =10V E _V =0Lux
Total Capacitance	Ct		12		pF	V _R =5V Ee=0mW/cm ² f=1MHz

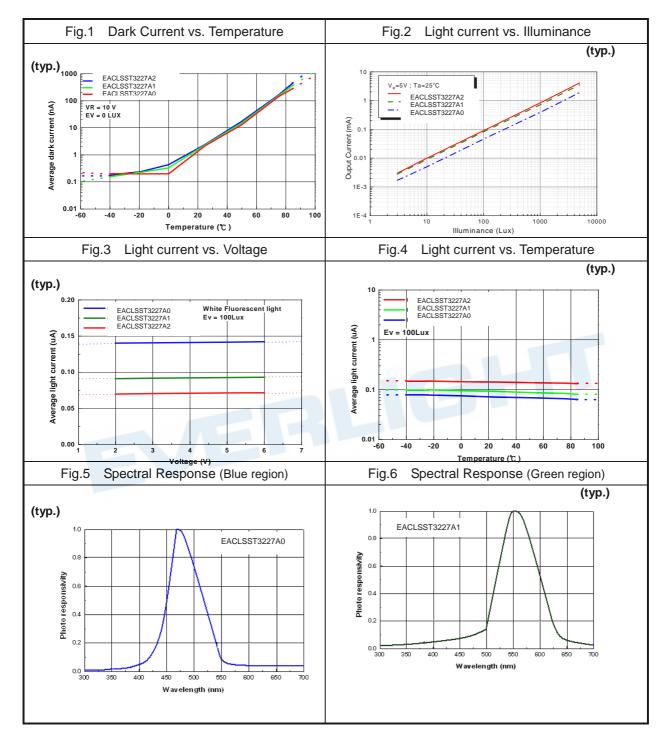
Note : White Fluorescent light (Color Temperature = 6500K) is used as light source.

Blue Color Sensor : EACLSST3227A0

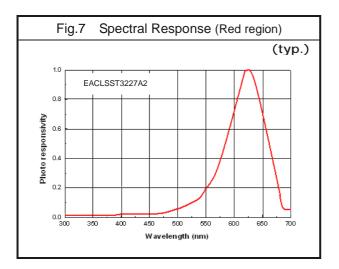
Parameter	Symbol	Min.	Тур.	Max.	Unit	Condition
Peak Sensitivity Wavelength	λρ		470		nm	
Short-Circuit Current	lsc		0.042		uA	E _V =100Lux V _R =0V [Note]
Light Current	IL1		0.046		uA	V _R =5V Ev=100Lux [Note]
	IL2		0.39			V _R =5V E _V =1000Lux [Note]
Reverse Dark Current	lo		2	10	nA	V _R =10V E∨=0Lux
Total Capacitance	Ct		12		pF	V _R =5V Ee=0mW/cm² f=1MHz

Note : White Fluorescent light (Color Temperature = 6500K) is used as light source.

Typical Electro-Optical Characteristics Curves









Recommended method of storage

Reflow Terms : JEDEC Level 4 Specification

Dry box storage is recommended as soon as the aluminum bag has been opened prevent moisture absorption. The following conditions should be observed, if dry boxes are not available:

- Storage temperature 10 °C to 30 °C
- Storage humidity $\leq 60\%$ RH max

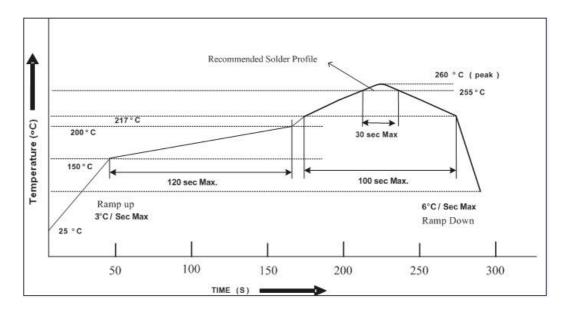
After more than 72 hours under these conditions moisture content will be too high for Reflow soldering. In case of moisture absorption, the devices will recover to former condition by drying under the following condition:

- 192 hours at 40 °C +5 °C /-0 °C and 5%RH (dry air / nitrogen), or
- 96 hours at 60 °C +5 °C and < 5%RH for all device containers, or
- 24 hours at 125 °C +5 °C not suitable for reel or tubes

ESD Precaution

Proper storage and handing procedures should be followed to prevent ESD damage to the devices especially when they are removed from the Anti-static bag. Electro-Static Sensitive Devices warning labels are on the packing.

Recommended Solder Profile



Notice:

- 1. Reflow soldering should not be done more than two times.
- 2. When soldering, do not put stress on the devices during heating.
- 3. After soldering, do not warp the circuit board.
- 4. Reference: IPC/JEDEC J-STD-020D

Note:

- 1. Above specification may be changed without notice. EVERLIGHT will reserve authority on material change for above specification.
- 2. When using this product, please observe the absolute maximum ratings and the instructions for using outlined in these specification sheets. EVERLIGHT assumes no responsibility for any damage resulting from use of the product which does not comply with the absolute maximum ratings and the instructions included in these specification sheets.
- 3. These specification sheets include materials protected under copyright of EVERLIGHT's corporation. Please don't reproduce or cause anyone to reproduce them without EVERLIGHT's consent.


Repairing

Repair should not be done after the device have been soldered. When repairing is unavoidable, a double-head soldering iron should be used (as below figure). It should be confirmed beforehand whether the characteristics of the device will or will not be damaged by repairing.

Packing Quantity Specification

2000 pcs / 1 Reel

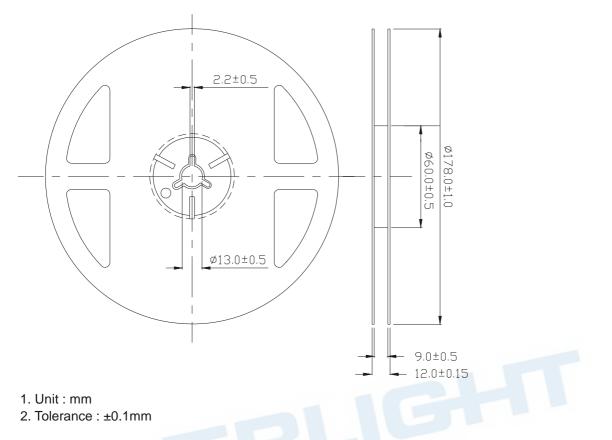
Label Format



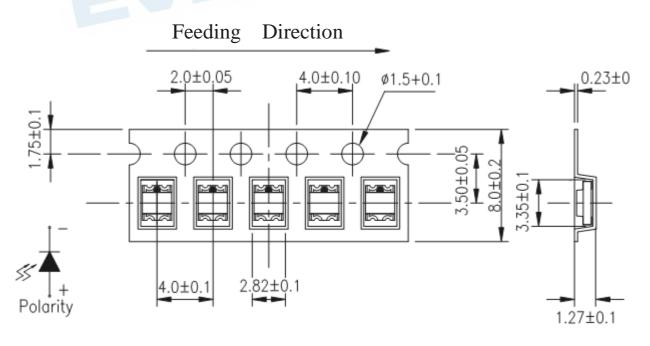
- · CPN : Customer's Product Number
- P/N : Product Number
- QTY : Packing Quantity
- CAT : Ranks
- HUE : Peak Wavelength
- REF : Reference
- LOT No : Lot Number

EVERLIGHT

Reel Dimensions



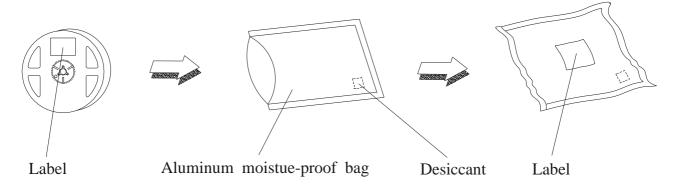
Tape Dimensions



1. Unit : mm

2. Tolerance : ±0.1mm

Moisture Resistant Packaging





DISCLAIMER

- 1. EVERLIGHT reserves the right(s) on the adjustment of product material mix for the specification.
- 2. The product meets EVERLIGHT published specification for a period of twelve (12) months from date of shipment.
- 3. The graphs shown in this datasheet are representing typical data only and do not show guaranteed values.
- 4. When using this product, please observe the absolute maximum ratings and the instructions for using outlined in these specification sheets. EVERLIGHT assumes no responsibility for any damage resulting from the use of the product which does not comply with the absolute maximum ratings and the instructions included in these specification sheets.
- 5. These specification sheets include materials protected under copyright of EVERLIGHT. Reproduction in any form is prohibited without obtaining EVERLIGHT's prior consent.
- 6. This product is not intended to be used for military, aircraft, automotive, medical, life sustaining or life saving applications or any other application which can result in human injury or death. Please contact authorized Everlight sales agent for special application request.

