

DATASHEET

Technical Data Sheet High Power Infrared LED

EAIST3535A3

Features

- · Small package with high efficiency
- · Peak wavelength λp =940 nm
- · Soldering methods: SMT
- · Thermal resistance (junction to lead): 18K/W.
- · Pb free
- Compliance with EU REACH
- · Compliance Halogen Free(Br < 900ppm, Cl < 900ppm, Br+Cl < 1500ppm)
- The product itself will remain within RoHS compliant version.

Description

- EAIST3535A3 series is an infrared emitting diode in miniature SMD package which is molded in a water clear silicone with spherical top view lens.
- The device is spectrally matched with silicon photo diode, Phototransistor.

Applications

- · CCD Camera
- · Infrared applied system

Device Selection Guide

LED Part No.	Chip Material	Lens Color
EAIST3535A3	GaAlAs	Water clear





Absolute Maximum Ratings (T_A=25°C)

Parameter	Symbol	Rating	Unit
Continuous Forward Current	I _F	1000	mA
Peak Forward Current *1	I _{FP}	1200	mA
Reverse Voltage	V_{R}	5	V
Operating Temperature	T_{opr}	-40~ +85	°C
Storage Temperature	T_{stg}	-40 ~ +100	°C
Junction temperature	T _i	115	°C
Thermal resistance	D	18	K/W
(junction to lead frame)	$R_{th(j-L)}$	10	N / V V
Power Dissipation @I _F =700mA	P_d	1	W

Notes:

Electro-Optical Characteristics (T_A=25 °C)

Parameter	Symbol	Min.	Тур.	Max.	Unit	Condition
Total Radiated Power		200	235		mW	I _F =350 mA
	Po	400	465			I _F =700 mA
		600	660			I _F =1 A
Radiant Intensity I _E		40	75			I _F =350 mA
	Ι _Ε	100	155		mW/sr	I _F =700 mA
		160	220			I _F =1 A
Peak Wavelength	λ_{P}	925	940	955	nm	I _F =350 mA
Spectral Bandwidth	Δλ		30		nm	I _F =350 mA
Forward Voltage V _F			1.60	1.90	- V	I _F =350 mA
	V_{F}		1.90	2.20		I _F =700 mA
			2.10	2.40		I _F =1 A
Reverse Current	I _R			10	μΑ	V _R =5 V
View Angle	2θ _{1/2}		105		deg	I _F =20 mA

Notes:

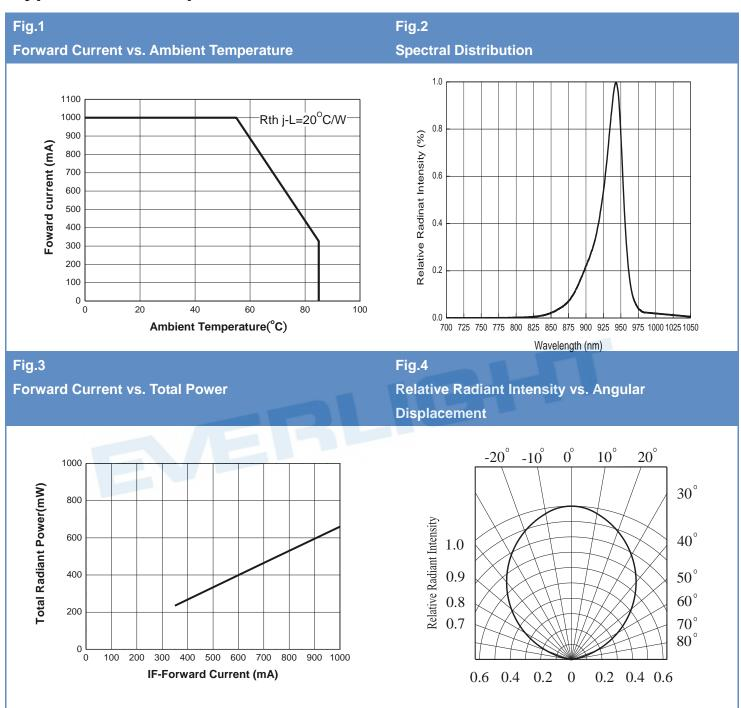
^{*1.} I_{FP} Conditions--Pulse Width \leq 100 μ s and Duty \leq 1%

^{*2.} Note: We suggest that customer should add the heat sink with EAIST3535A3 to exclude the heat.

^{*3.} I_{FP} Conditions--Pulse Width \leq 100 μ s and Duty \leq 1%

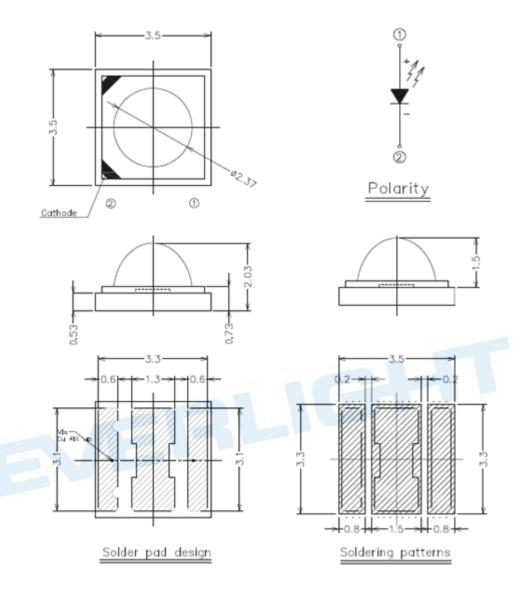


Typical Electro-Optical Characteristics Curves





Package Dimension

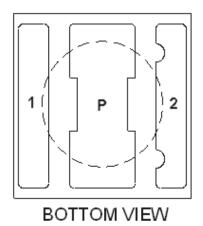


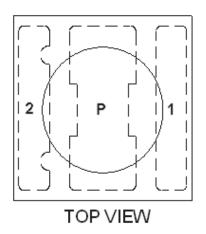
- 1. Dimensions are in millimeters.
- 2. Tolerances unless mentioned are ± 0.1mm.
- 3. Do not handle the device by the lens. Incorrect force applied to the lens may lead to the failure of devices.



Pad Configuration

Pad	1	2	Р
Function	Anode	Cathode	Thermal Pad



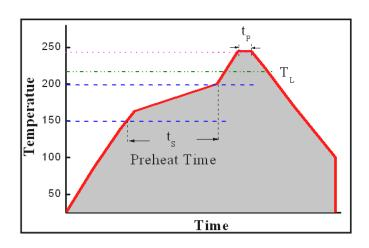


Reflow Soldering Characteristics

For Reflow Process

- 1. C19 series are suitable for SMT processes.
- 2. Curing of glue in oven must be according to standard operation flow processes.

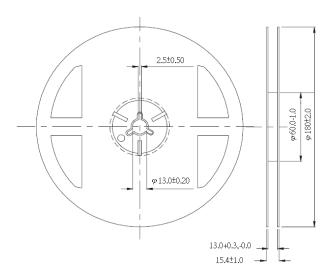
Profile Feature	Lead Free Assembly	Unit
Ramp-Up Rate	2~3	°C/S
Preheat Temperature	150~200	°C
Preheat Time(t _S)	60~120	S
Liquid Temperature(T _L)	217	°C
Time maintained above T _L	60~90	S
Peak Temperature(T _P)	240+-5	°C
Peak Time (t _P)	Max 20	S
Ramp-Down Rate	3~5	°C/S



- 3. Reflow soldering should not be done more than twice.
- 4. In soldering process, stress on the LEDs during heating should be avoided.
- 5. After soldering, do not bend the circuit board.



Package Dimensions

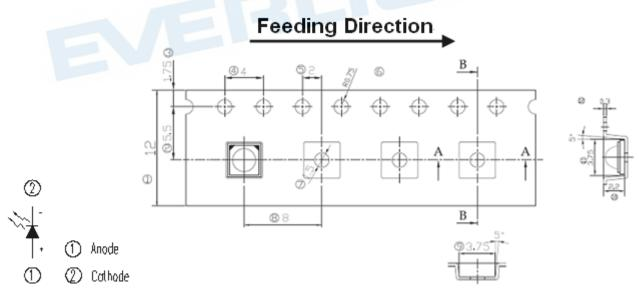


Note:

- 1. Dimensions are in millimeters
- 2. The tolerances unless mentioned is ±0.1mm

Carrier Tape Dimensions:

Loaded quantity 400 pcs per reel.

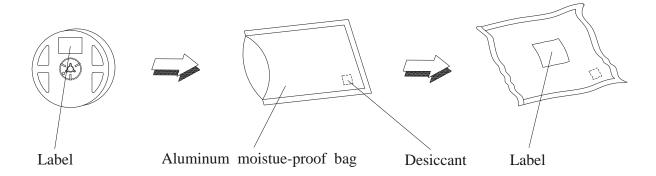


Note:

- 1. Dimensions are in millimeters
- 2. The tolerances unless mentioned is ±0.1mm




Moisture Resistant Packaging



Moisture Resistant Packing Materials

Label Form Specification



- · CPN: Customer's Product Number
- P/N: Product Number
- QTY: Packing Quantity
- · CAT: Luminous Intensity Rank
- · HUE: Dom. Wavelength Rank
- REF: Forward Voltage Rank
- · LOT No: Lot Number
- X: Month
- · Reference: Identify Label Number

EVERLIGHT ELECTRONICS CO., LTD.

Office: No 6-8, Zhonghua Rd., Shulin Dist.,

Tel: 886-2-2685-6688

Fax: 886-2-2685-6897



DISCLAIMER

- 1. EVERLIGHT reserves the right(s) on the adjustment of product material mix for the specification.
- 2. The product meets EVERLIGHT published specification for a period of twelve (12) months from date of shipment.
- 3. The graphs shown in this datasheet are representing typical data only and do not show guaranteed values.
- 4. When using this product, please observe the absolute maximum ratings and the instructions for using outlined in these specification sheets. EVERLIGHT assumes no responsibility for any damage resulting from the use of the product which does not comply with the absolute maximum ratings and the instructions included in these specification sheets.
- 5. These specification sheets include materials protected under copyright of EVERLIGHT. Reproduction in any form is prohibited without obtaining EVERLIGHT's prior consent.
- 6. This product is not intended to be used for military, aircraft, automotive, medical, life sustaining or life saving applications or any other application which can result in human injury or death. Please contact authorized Everlight sales agent for special application request.